

# CMO Network Adequacy 1st Quarter 2013



Presentation to: Medical Care Advisory Committee (MCAC)

Presented by: Sasha Green, Compliance Auditor

**CMO Provider Services** 



### Mission

### The Georgia Department of Community Health

We will provide access to affordable, quality health care to Georgians through effective planning, purchasing and oversight.

We are dedicated to a healthy Georgia.

# **Network Requirements**

### **Network Access Requirements**

#### **Primary Care Providers**

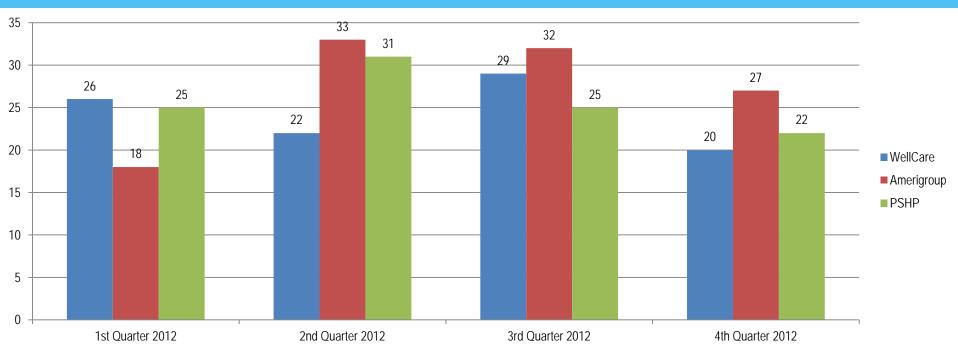
- Two (2) within eight (8) miles Urban Areas
- Two (2) within fifteen (15) miles Rural Areas

### **Specialists**

- One (1) within thirty (30) minutes or thirty (30) miles Urban Areas
- One within forty-five (45) minutes or forty-five (45) miles Rural Areas



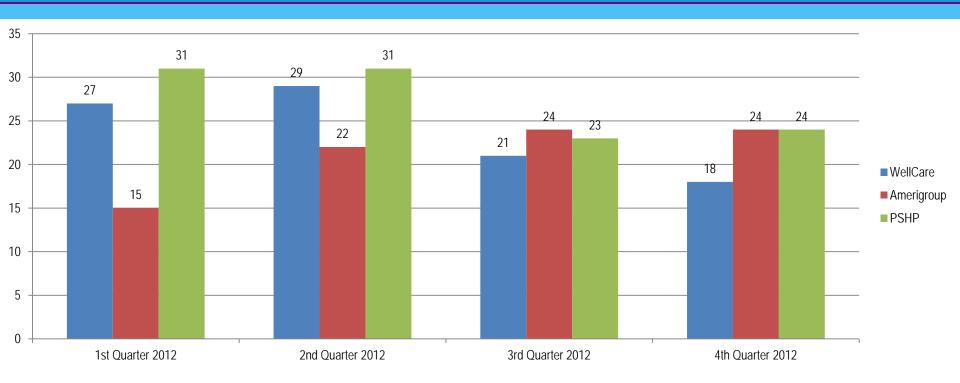
# Number of Counties with 100% Primary Care Physicians Contracted Still Below Benchmark



- \*Benchmark = 90%
- •WellCare services 159 counties, 20 fell below the benchmark = 13% of their service area
- •Amerigroup services 159counties, 27fell below the benchmark = 17% of their service area
- •PSHP services 159 counties, 22fell below the benchmark =14% of their service area
- •No additional providers exist for recruitment/contracting



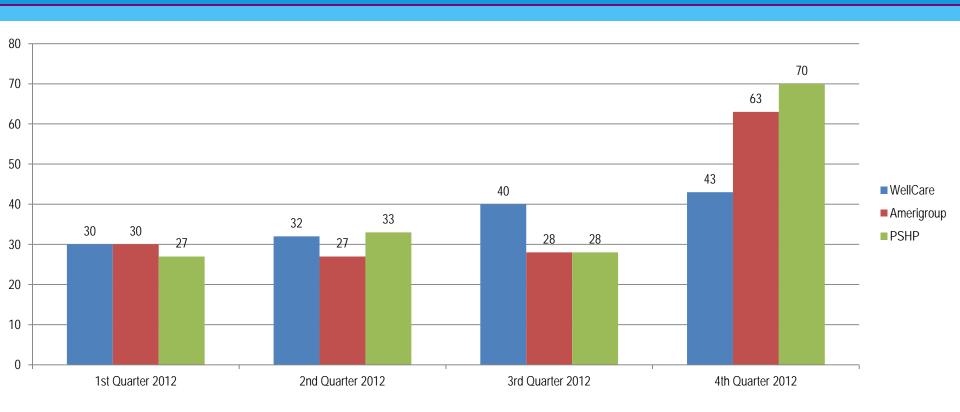
# Number of Counties with 100% Pediatric Physicians <u>Contracted</u> <u>Still Below Benchmark</u>



- \*Benchmark = 90%
- •WellCare services 159 counties, 18 fell below the benchmark = 11% of their service area
- •Amerigroup services 159 counties, 24 fell below the benchmark =15% of their service area
- •PSHP services 159 counties, 24 fell below the benchmark =15% of their service area
- •No additional providers exist for recruitment/contracting



### Number of Counties with Zero Access to a Specialist



- •WellCare services 159 counties, 43 have no access to 12 specialty types = 27% of their service area
- •Amerigroup services 159 counties, 63 have no access to 20 specialty types = 40% of their service area
- •PSHP services 159 counties, 70 have no access to 16 specialty types = 44% of their service area
- •No additional providers exist for recruitment/contracting



# **Specialist Access Opportunities Zero Access to a Specialist by Plan**

| Amerigroup                   | Peach State Health Plan      | WellCare            |
|------------------------------|------------------------------|---------------------|
| Endocrinology                | Allergy                      | Audiology           |
| Infectious Disease           | Audiology                    | Dermatology         |
| Rheumatology                 | Behavioral Health Facilities | Endocrinology       |
| Behavioral Health Facilities | Dental Subspecialty          | 24 hour Pharmacy    |
| Neonatology                  | Dermatology                  | Gastroenterology    |
| 24 hour Pharmacy             | Endocrinology                | Infectious Disease  |
| Dermatology                  | Infectious Disease           | Rheumatology        |
| Endocrinology                | 24 hour Pharmacy             | Urology             |
| Infectious Disease           | Rheumatology                 | Dental Subspecialty |
| Rheumatology                 | Urology                      |                     |
| FQHC/RHC                     | Vascular Surgery             |                     |



### **Next Steps: Provider Credentialing Collaboration**

### **Credentialing Collaborative**

- CMO Workgroup established
- Streamline credentialing process for providers
- Establishes a 'Single Credentialing Verification Organization' (CVO) to reduce paperwork, processing time and ease the burden on providers



### **Next Steps: Provider Web Portal Enhancement**

#### **Provider Web Portal**

- Will enhance provider access to patients' clinical and claims information
- Improved treatment and outcomes
- Reduced administrative burdens with common portal
  - For Pre-certification/Prior Authorization services
  - Creates a single point of entry to request precertification and prior authorizations from CMO
- Increased transparency of provider benchmarks
  - Access to current individual performance metrics
  - Ability to track and compare metrics among providers across a broad geographic scale



## The CMO Provider Services Unit

Marvis Butler
Director
(404) 463-1122
mabutler@dch.ga.gov

Sasha Green
Compliance Auditor
(404) 463-1124
sgreen@dch.ga.gov

