Financial Statements and Report of Independent Certified Public Accountants



GEORGIA DEPARTMENT OF COMMUNITY HEALTH

June 30, 2008






FINANCIAL STATEMENTS AND REPORT OF INDEPENDENT CERTIFIED PUBLIC ACOUNTANTS

GEORGIA DEPARTMENT OF COMMUNITY HEALTH

June 30, 2008

CONTENTS

	Page
Independent Auditors' Report	1
Financial Statements	
Statement of Net Assets	4
Statement of Activities	5
Fund Balance Sheet – Governmental Fund – General Fund	6
Statement of Revenues, Expenditures and Changes in Fund Balance – Governmental Fund – General Fund	7
Reconciliation of the Statement of Revenues, Expenditures and Changes in Fund Balance – Governmental Fund – General Fund – to the Statement of Activities – Governmental Activities – Change in Net Assets	8
Statement of Net Assets – Proprietary Fund – Enterprise Fund	9
Statement of Revenues, Expenses and Changes in Fund Net Assets – Proprietary Fund – Enterprise Fund	10
Statement of Cash Flows – Proprietary Fund – Enterprise Fund	11
Statement of Fiduciary Net Assets – Georgia Retiree Health Benefit Fund	12
Statement of Changes in Fiduciary Net Assets – Georgia Retiree Health Benefit Fund.	13
Notes to the Financial Statements	14
Required Supplementary Information	
Schedule of Funding Progress and Schedule of Employer Contributions	34
Budget Comparison Schedule – Budget Fund	35
Budget Comparison Schedule – Budget Fund Revenues and Expenditures Compared to Budget	36
Budget Comparison Schedule – Budget Fund Budget-To-GAAP Reconciliation – Sources/Inflows of Resources	39
Budget Comparison Schedule – Budget Fund Budget-To-GAAP Reconciliation - Uses/Outflows of Resources	40
Notes to the Required Supplementary Information	41





TOWER PLACE, SUITE 2600 3340 PEACHTREE ROAD, NE ATLANTA, GEORGIA 30326

404. 264.1700 FAX 404.264.9968

WWW.METCALF-DAVISION

A JOINT VENTURE OF CERTIFIED PUBLIC ACCOUNTING FIRMS

MAULDIN &JENKINS

439 MULBRERRY STREET
MACON, GBORGIA 31201

> 912.464.8000 (T) 912.646.8051 (F)

WWW.MJCRA.COM

Independent Auditors' Report

The Honorable Dr. Rhonda M. Medows, Commissioner State of Georgia's Department of Community Health

We have audited the accompanying financial statements of the governmental activities, the business-type activities, each major fund and the aggregate remaining fund information of the **State of Georgia's Department of Community Health** (hereinafter referred to as the "Department of Community Health") as of and for the year ended June 30, 2008, which collectively comprise the Department of Community Health's basic financial statements as listed in the table of contents. These financial statements are the responsibility of the Department of Community Health's management. Our responsibility is to express opinions on these financial statements based on our audit.

We conducted our audit in accordance with auditing standards generally accepted in the United States of America and the standards applicable to financial audits contained in *Government Auditing Standards*, issued by the Comptroller General of the United States. Those standards require that we plan and perform the audit to obtain reasonable assurance about whether the financial statements are free of material misstatement. An audit includes consideration of internal control over financial reporting as a basis for designing audit procedures that are appropriate in the circumstances, but not for the purpose of expressing an opinion on the effectiveness of the Department of Community Health's internal control over financial reporting. Accordingly, we express no such opinion. An audit includes examining, on a test basis, evidence supporting the amounts and disclosures in the financial statements, assessing the accounting principles used and the significant estimates made by management, as well as evaluating the overall financial statement presentation. We believe that our audit provides a reasonable basis for our opinions.

As discussed in Note 1, the financial statements of the Department of Community Health are intended to present the financial position, and the changes in financial position and cash flows, where applicable, of only that portion of the governmental activities, the business-type activities, each major fund and the aggregate remaining fund information of the State of Georgia that is attributable to the transactions of the Department of Community Health. They do not purport to, and do not, present fairly the financial position of the State of Georgia as of June 30, 2008, and the changes in its financial position and its cash flows, where applicable, for the year then ended in conformity with accounting principles generally accepted in the United States of America.

In our opinion, the financial statements referred to above present fairly, in all material respects, the respective financial position of the governmental activities, the business-type activities, each major fund and the aggregate remaining fund information of the Department of Community Health, as of June 30, 2008, and the respective changes in financial position, and cash flows, where applicable, thereof for the year then ended in conformity with accounting principles generally accepted in the United States of America.

In accordance with *Government Auditing Standards*, we have also issued our report dated December 5, 2008 on our consideration of the Department of Community Health's internal control over financial reporting and on our tests of its compliance with certain provisions of laws, regulations, contracts, and grant agreements and other matters. The purpose of that report is to describe the scope of our testing of internal control over financial reporting and compliance and the results of that testing, and not to provide an opinion on the internal control over financial reporting or on compliance. That report is an integral part of an audit performed in accordance with *Government Auditing Standards* and should be considered in assessing the results of our audit.


The Department of Community Health has not presented a management's discussion and analysis that accounting principles generally accepted in the United States of America has determined is necessary to supplement, although not required to be a part of, the basic financial statements.

The schedules of funding progress and employer contributions as well as the budgetary comparison information on pages 32 through 38, are not a required part of the basic financial statements but are supplementary information required by accounting principles generally accepted in the United States of America. We have applied certain limited procedures, which consisted principally of inquiries of management regarding the methods of measurement and presentation of the required supplementary information. However, we did not audit the information and express no opinion on it.

Mauldin : Testim

Metcaff Caux

Atlanta, Georgia December 5, 2008



STATEMENT OF NET ASSETS

JUNE 30, 2008

	Governmental Activities	Business-Type Activities	Total
Assets:			
Current:			
Cash, Cash Equivalents and Investments	\$ 2,977,338.71	\$ 647,229,983.90	\$ 650,207,322.61
Cash, Cash Equivalents and Investments - Restricted	25,749,604.60	-	25,749,604.60
Receivables, Net of Allowances for Uncollectibles:			
State Appropriation	253,755,148.50	-	253,755,148.50
Intergovernmental - Federal	657,752,183.20	-	657,752,183.20
Other	126,352,085.26	40,710,757.23	167,062,842.49
Investments	-	127,404,243.42	127,404,243.42
Total Current Assets	\$ 1,066,586,360.27	\$ 815,344,984.55	\$ 1,881,931,344.82
Noncurrent:			
Capital Assets, Net of Accumulated Depreciation	\$ 330,637.38	\$ -	\$ 330,637.38
Total Assets	\$ 1,066,916,997.65	\$ 815,344,984.55	\$ 1,882,261,982.20
Liabilities:			
Current:			
Cash Overdraft	\$ 78,269,198.17	\$ 1,135,843.31	\$ 79,405,041.48
Accounts Payable and Other Accruals	151,478,264.28	57,315,730.48	208,793,994.76
Salaries Payable	39,738.03	18,513.07	58,251.10
Federal Deferred Revenue	11,878,533.87	-	11,878,533.87
Benefits Payable	674,595,153.00	200,352,783.15	874,947,936.15
Other Deferred Revenue	7,259,456.52	83,401,555.67	90,661,012.19
Current Portion of Compensated Absences Payable	949,427.56	125,531.87	1,074,959.43
Total Current Liabilities	\$ 924,469,771.43	\$ 342,349,957.55	\$ 1,266,819,728.98
Noncurrent:			
Compensated Absences Payable	\$ 1,246,379.08	\$ 121,587.89	\$ 1,367,966.97
Total Liabilities	\$ 925,716,150.51	\$ 342,471,545.44	\$ 1,268,187,695.95
Net Assets:			
Invested in Capital Assets	\$ 330,637.38	\$ -	\$ 330,637.38
Restricted for Return - State Revenue Collections	752,975.42	-	752,975.42
Restricted for Other Specific Purposes	18,320,924.22	-	18,320,924.22
Restricted for Return of Appropriation	101,261,232.09	-	101,261,232.09
Unrestricted	20,535,078.03	472,873,439.11	493,408,517.14
Total Net Assets	<u>\$ 141,200,847.14</u>	\$ 472,873,439.11	\$ 614,074,286.25

STATEMENT OF ACTIVITIES

FOR THE FISCAL YEAR ENDED
JUNE 30, 2008

		Net (Expense) Revenue and Changes in Net Assets			in Net Assets	
		Program 1	Revenues	Governmental	Business-Type	
	Expenses	Charges for Services	Operating Grants	Activities	Activities	Total
Functions/Programs:						
Governmental Activities:						
Education	\$ 41,399,507.05	\$ -	\$ -	\$ (41,399,507.05)	\$ -	\$ (41,399,507.05)
Health and Welfare	7,901,714,126.18	140,147,804.08	4,987,494,128.17	(2,774,072,193.93)	-	(2,774,072,193.93)
Contribution to State General Fund	347,887,659.46			(347,887,659.46)		(347,887,659.46)
Total Governmental Activities	\$ 8,291,001,292.69	\$ 140,147,804.08	\$ 4,987,494,128.17	\$ (3,163,359,360.44)	\$ -	\$ (3,163,359,360.44)
Business-Type Activities:						
Health and Welfare	1,986,313,526.99	2,240,598,059.88			254,284,532.89	254,284,532.89
Total	\$ 10,277,314,819.68	\$ 2,380,745,863.96	\$ 4,987,494,128.17	\$ (3,163,359,360.44)	\$ 254,284,532.89	\$ (2,909,074,827.55)
	General Revenues:					
	State Appropriation			\$ 2,371,058,182.00	\$ -	\$ 2,371,058,182.00
	Revenue Collections:					
	Care Management	Organization Fees		139,777,320.35	-	139,777,320.35
	Nursing Home Pro	vider Fees		133,946,841.31	-	133,946,841.31
	Intergovernmental Tr	ansfers		355,001,549.58	-	355,001,549.58
	Other			7,593,367.00	-	7,593,367.00
	Interest and Other Inv	estment Income		1,432,414.66	28,170,764.56	29,603,179.22
	Transfer out				(57,290,182.00)	(57,290,182.00)
	Total General Revenues	and Transfers		\$ 3,008,809,674.90	\$ (29,119,417.44)	\$ 2,979,690,257.46
	Change in Net Assets			\$ (154,549,685.54)	\$ 225,165,115.45	\$ 70,615,429.91
	Net Assets, July 1			295,750,532.68	247,708,323.66	543,458,856.34
	Net Assets, June 30			\$ 141,200,847.14	\$ 472,873,439.11	\$ 614,074,286.25

FUND BALANCE SHEET GOVERNMENTAL FUND – GENERAL FUND	JUNE 30, 2008
Assets: Cash and Cash Equivalents	\$ 2,977,338.71
Cash - Restricted	25,749,604.60
Receivables, Net of Allowances for Uncollectibles:	
State Appropriation	253,755,148.50
Intergovernmental - Federal	657,752,183.20
Other	 126,352,085.26
Total Assets	\$ 1,066,586,360.27
Liabilities and Fund Balance:	
Liabilities:	
Cash Overdraft	\$ 78,269,198.17
Accounts Payable and Other Accruals	151,478,264.28
Salaries Payable	39,738.03
Federal Deferred Revenue	11,878,533.87
Benefits Payable	674,595,153.00
Other Deferred Revenue	 7,259,456.52
Total Liabilities	\$ 923,520,343.87
Fund Balance:	
Reserved for Encumbrances	\$ 91,354,219.46
Reserved for Return - State Revenue Collections	752,975.42
Reserved for Other Specific Purposes	18,320,924.22
Reserved for Return of Appropriation	101,261,232.09
Unreserved, Undesignated	 (68,623,334.79)
Total Fund Balance	\$ 143,066,016.40
Reconciliation from Governmental Fund Balance to Governmental Activities	
Net Assets:	
Capital assets, net of accumulated depreciation, used in governmental	
activities are not current financial resources and therefore are not	
reported in the funds.	\$ 330,637.38
Long-term obligations, including compensated absences	
are not due and payable in the current period and	(0.105.005.54)
therefore are not reported in the funds.	 (2,195,806.64)
Net Assets of Governmental Activities	\$ 141,200,847.14

STATEMENT OF REVENUES, EXPENDITURES AND CHANGES IN FUND BALANCE - GOVERNMENTAL FUND – GENERAL FUND	ND BALANCE - JUNE 30, 2008	
Revenues:		
Intergovernmental:		
State Appropriation	\$ 2,371,058,182.00	
Federal	4,987,494,128.17	
Other	777,899,296.98	
Total Revenues	\$ 8,136,451,607.15	
Expenditures:		
Education	\$ 41,399,507.05	
Health and Welfare	7,901,606,870.28	
Total Expenditures	\$ 7,943,006,377.33	
Excess of Revenues Over Expenditures	\$ 193,445,229.82	
Other Financing Uses:		
Contribution to State General Fund	347,887,659.46	
Net Change in Fund Balance	\$ (154,442,429.64)	
Fund Balance, July 1	297,508,446.04	
Fund Balance, June 30	\$ 143,066,016.40	

RECONCILIATION OF THE STATEMENT OF REVENUES, EXPENDITURES AND CHANGES IN FUND BALANCE – GOVERNMENTAL FUND – GENERAL FUND – TO THE STATEMENT OF ACTIVITIES – GOVERNMENTAL ACTIVITIES – CHANGE IN NET ASSETS

FOR THE FISCAL YEAR ENDED JUNE 30, 2008

Governmental Fund - General Fund - Net Change in Fund Balance

\$ (154,442,429.64)

Amounts reported for governmental activities in the Statement of Activities are different because:

Governmental funds report capital outlays as expenditures. However, in the Statement of Activities the cost of those assets is allocated over their estimated useful lives and reported as depreciation expense. Due to the nature of the Department of Community Health's operations, this amount primarily represents the amount by which depreciation exceeded capital outlays in the current period.

 Capital Outlays
 \$ 177,521.05

 Depreciation
 (320,921.30)

 \$ (143,400.25)

Governmental funds do not report a liability for long-term obligations or compensated absences. The issuance of long-term obligations provides current financial resources to governmental funds while the repayment of the principal consumes the current financial resources of governmental funds. This amount is the net effect of these differences in the treatment of long-term obligations and related items.

Change in Compensated Absences \$ 36,144.35

Statement of Activities - Governmental Activities - Change in Net Assets \$ (154,549,685.54)

STATEMENT OF NET ASSETS PROPRIETARY FUND – ENTERPRISE FUND	JUNE 30, 2008
Assets:	
Current:	
Cash and Cash Equivalents	\$ 647,229,983.90
Receivables - Other, Net of Allowance for Uncollectibles	40,710,757.23
Investments	127,404,243.42
Total Assets	\$ 815,344,984.55
Liabilities:	
Current:	
Cash Overdraft	\$ 1,135,843.31
Accounts Payable and Other Accruals	57,315,730.48
Salaries Payable	18,513.07
Benefits Payable	200,352,783.15
Deferred Revenue	83,401,555.67
Current Portion of Compensated Absences Payable	125,531.87
Total Current Liabilities	\$ 342,349,957.55
Noncurrent:	
Compensated Absences Payable	\$ 121,587.89
Total Liabilities	\$ 342,471,545.44
Net Assets:	
Unrestricted	\$ 472,873,439.11

STATEMENT OF REVENUES, EXPENSES AND CHANGES IN FUND NET ASSETS – PROPRIETARY FUND – ENTERPRISE FUND	FOR THE FISCAL YEAR ENDED JUNE 30, 2008
Operating Revenues: Contributions	\$ 2,240,598,059.88
Operating Expenses: Health and Welfare	1,986,313,526.99
Operating Income	\$ 254,284,532.89
Nonoperating Revenues: Interest and Other Investment Income	28,170,764.56
Transfer: Transfer Out	(57,290,182.00)
Change in Net Assets	\$ 225,165,115.45
Net Assets, July 1	247,708,323.66
Net Assets, June 30	\$ 472,873,439.11

STATEMENT OF CASH FLOWS PROPRIETARY FUND – ENTERPRISE FUND	FOR THE FISCAL YEAR ENDED JUNE 30, 2008	
	,	
Cash Flows from Operating Activities: Cash Received from Required Contributions Cash Paid to Vendors Cash Paid to Employees Cash Paid for Benefits	\$ 2,276,363,385.25 (120,842,418.45) (5,984,879.76) (1,784,475,131.49)	
Net Cash Provided by Operating Activities	\$ 365,060,955.55	
Cash Flows from Noncapital Financing Activities: Transfers to Other Funds	\$ (57,290,182.00)	
Net Cash Used in Noncapital Financing Activities	\$ (57,290,182.00)	
Cash Flows from Investing Activities: Purchase of Investments Interest and Other Investment Income	\$ (7,683,244.04) 28,170,764.56	
Net Cash Provided by Investing Activities	\$ 20,487,520.52	
Net Increase in Cash and Cash Equivalents	\$ 328,258,294.07	
Cash and Cash Equivalents, July 1	317,835,846.52	
Cash and Cash Equivalents, June 30	\$ 646,094,140.59	
Cash and Cash Equivalents Cash Overdraft	\$ 647,229,983.90 (1,135,843.31)	
Cash and Cash Equivalents, June 30	\$ 646,094,140.59	
Reconciliation of Operating Income to Net Cash Provided by Operating Activities:		
Operating Income	\$ 254,284,532.89	
Changes in Assets and Liabilities: Decrease in Other Receivables Increase in Accounts Payable and Other Accruals Decrease in Compensated Absences Payable Increase in Salaries/Withholdings Payable Increase in Benefits Payable Increase in Deferred Revenue	\$ 8,443,348.45 54,558,528.39 (143.95) 6,974.37 20,445,738.48 27,321,976.92	
Total Adjustments	\$ 110,776,422.66	
Net Cash Provided by Operating Activities	\$ 365,060,955.55	

STATEMENT OF FIDUCIARY NET ASSETS GEORGIA RETIREE HEALTH BENEFIT FUND	JUNE 30, 2008
Assets:	
Cash and Cash Equivalents	\$ 2,676.08
Receivables - Other, Net of Allowance for Uncollectibles	65,539,210.73
Investments	 176,213,906.58
Total Assets	\$ 241,755,793.39
Liabilities:	
Accounts Payable and Other Accruals	\$ 413,609.68
Benefits Payable	52,670,819.28
Deferred Revenue	 12,409,456.64
Total Liabilities	\$ 65,493,885.60
Net Assets	
Held in Trust for:	
Other Post-Employment Benefits	\$ 176,261,907.79

STATEMENT OF CHANGES IN FIDUCIARY NET ASSETS GEORGIA RETIREE HEALTH BENEFIT FUND	FOR THE FISCAL YEAR ENDED JUNE 30, 2008	
Additions:		
Contributions:		
Employer	\$ 550,289,991.34	
Plan Members	124,962,723.36	
Total Contributions	\$ 675,252,714.70	
Investment Earnings (Losses):		
Net Decrease in Fair Value of Investments	\$ (8,980,113.42)	
Interest	842,474.15	
Dividends	1,226,894.27	
Total Investment Losses	\$ (6,910,745.00)	
Transfer:		
Transfer In	\$ 57,290,182.00	
Total Additions	\$ 725,632,151.70	
Deductions:		
General and Administrative Expenses	\$ 32,140,587.02	
Benefits	517,229,656.89	
Total Deductions	\$ 549,370,243.91	
Net Assets, June 30	\$ 176,261,907.79	

NOTES TO THE FINANCIAL STATEMENTS

JUNE 30, 2008

Note 1. Summary of Significant Accounting Policies

A summary of the significant accounting policies consistently applied in the preparation of the accompanying basic financial statements follows.

A. Reporting Entity

The State of Georgia's Department of Community Health (the Department of Community Health), an organizational unit of the State of Georgia, is part of the executive branch of the government of the State of Georgia. The Department of Community Health was created to coordinate health planning and to maximize the State's healthcare purchasing power. The Board of Community Health is composed of nine members appointed by the Governor and is empowered to establish the general policy to be followed by the Department of Community Health.

The Department of Community Health does not have authority to determine the amount of funding it will receive from the State of Georgia for any given fiscal year. Such authority is vested in the General Assembly of Georgia. The Department of Community Health also does not have authority to retain unexpended State appropriations (surplus) for any given fiscal year. Accordingly, the Department of Community Health is included within the State's basic financial statements as a part of the primary government (as defined in Section 2100.114 of the Codification of Governmental Accounting and Financial Reporting Standards).

The accompanying basic financial statements include only the financial activities for the Department of Community Health. The latest available financial statements for the State of Georgia are as of and for the year ended June 30, 2007. These statements should be read in conjunction with the State's Comprehensive Annual Financial Report, available through the State Accounting Office, 200 Piedmont Avenue, Suite 1604 (West Tower), Atlanta, Georgia 30334.

B. Basic Financial Statements

The basic financial statements include both department-wide (based on the Department of Community Health as a whole) and fund financial statements. The department-wide financial statements (within the basic financial statements) categorize primary activities as either governmental or business-type. These statements include the financial activities of the overall government, except for fiduciary activities. In the department-wide statement of net assets, both the governmental and business-type activities are reflected, on a full accrual, economic resource basis, which incorporates long-term assets as well as long-term obligations. The department-wide statement of activities reflects the net revenues and expenses by function/program and is offset by general revenues (intergovernmental revenues, interest income, etc.). Program revenues include (a) fees and charges paid by the recipients of goods or services offered by the programs and (b) grants and contributions that are restricted to meeting the operational or capital requirements of a particular program. Revenues that are not classified as program revenues are presented as general revenues.

The department-wide focus is on the sustainability of the Department of Community Health as an entity and the change in aggregate financial position resulting from the activities of the fiscal period.

The fund statements categorize primary activities as either governmental, proprietary, or fiduciary. A fund is a separate accounting entity with a self-balancing set of accounts. The emphasis of the fund financial statements is on the Department of Community Health's funds in either the governmental, proprietary, or fiduciary categories. Separate fund financial statements for each fund category – governmental, proprietary and fiduciary – are presented.

NOTES TO THE FINANCIAL STATEMENTS

JUNE 30, 2008

Note 1. Summary of Significant Accounting Policies (continued)

The governmental fund statements are presented on a current financial resource and modified accrual basis of accounting. This is the manner in which these funds are normally budgeted. This presentation is deemed most appropriate to (a) demonstrate legal compliance and to aid financial management by segregating transactions related to certain government functions or activities, (b) demonstrate the source and use of liquid resources and (c) demonstrate how the Department of Community Health's actual experience conforms to the budget fiscal plan. Since the governmental fund statements are presented on a different measurement focus and basis of accounting than the department-wide statements' governmental activities column, a reconciliation is presented on the page following the statement of revenues, expenditures and changes in fund balance – governmental fund – general fund, which briefly explains the adjustments necessary to transform the fund based financial statements into the governmental activities column of the department-wide presentation. A reconciliation which explains the differences between the total fund balance on the governmental fund balance sheet and the net assets of governmental activities is also presented.

Enterprise funds are used to account for operations (a) that are financed and operated in a manner similar to private business enterprises, where the intent of the governing body is that the costs of providing goods or services to the general public on a continuing basis be financed or recovered primarily through user charges; or (b) where the governing body has decided that periodic determination of revenues earned, expenses incurred and/or net income is appropriate for capital maintenance, public policy, management control, accountability or other purposes.

The Department of Community Health's fiduciary fund accounts for the cost of retiree post-employment health insurance benefits. All assets of the fund are used solely for the payment of fund obligations.

All governmental and business-type activities, enterprise funds and fiduciary funds of the Department of Community Health follow the Financial Accounting Standards Board (FASB) Statements and Interpretations issued on or before November 30, 1989, Accounting Principles Board (APB) Opinions and Accounting Research Bulletins, unless those pronouncements conflict with Governmental Accounting Standards Board (GASB) pronouncements.

The major funds reported by the Department of Community Health are as follows:

Governmental Funds - Governmental funds are used to account for the Department of Community Health's general activities. The general fund is the Department of Community Health's primary operating fund and the only governmental fund. It accounts for all financial resources of the Department of Community Health except for those accounted for in the enterprise fund and fiduciary fund.

Proprietary Funds - Proprietary funds are used to account for activities similar to those found in the private sector, where cost recovery and the determination of net income is necessary or useful for sound financial administration. The Department of Community Health's only proprietary fund type is the enterprise fund. The Department of Community Health's enterprise fund is the State Health Benefit Plan (SHBP). The SHBP is a self-insured program of health benefits for the employees of units of government and local education agencies located within the State of Georgia.

Other funds reported by the Department of Community Health are as follows:

Fiduciary Funds - Fiduciary funds include those used to report the accumulation of resources for, and payment of post employment health benefits. The Department of Community Health's fiduciary fund is the Georgia Retiree Health Benefit Fund (GRHBF).

NOTES TO THE FINANCIAL STATEMENTS

JUNE 30, 2008

Note 1. Summary of Significant Accounting Policies (continued)

C. Measurement Focus

Governmental Funds - The Department of Community Health's governmental fund is presented using the flow of current financial resources measurement focus. With this measurement focus, only current assets and current liabilities generally are included on the balance sheet. Operating statements of these funds present increases (i.e., revenues and other financing sources) and decreases (i.e., expenditures and other uses) in net current assets. As noted previously, the Department of Community Health's only governmental fund is the general fund.

Department-Wide, Proprietary Fund and Fiduciary Fund Financial Statements - The department-wide, proprietary fund and fiduciary fund financial statements of the Department of Community Health are accounted for on a flow of economic resources measurement focus. With this measurement focus, all assets and liabilities associated with the operation are included on the balance sheet. Operating statements present increases (i.e., revenues) and decreases (i.e., expenses) in net total assets.

Proprietary funds distinguish operating from non-operating items. Operating revenues and expenses generally result from providing services in connection with the proprietary fund's principle ongoing operations. Operating revenue for the enterprise fund consists primarily of employer and participant contributions to the SHBP. Operating expense for the enterprise fund includes direct general and administrative expense related to administering the SHBP. All revenue and expense not meeting this definition are reported as non-operating revenue/expense.

D. Basis of Accounting

Basis of accounting refers to the point at which revenues or expenditures/expenses are recognized in the accounts and reported in the financial statements. It relates to the timing of the measurements made, regardless of the measurement focus applied.

The department-wide, proprietary fund and fiduciary fund financial statements are presented on an accrual basis of accounting. The governmental fund financial statements are presented on a modified accrual basis.

Accrual - Revenues are recognized when earned and expenses are recognized when incurred.

Modified Accrual - Under the modified accrual basis of accounting, revenues are recorded when susceptible to accrual; i.e., both measurable and available. "Available" means collectible within the following six months. Principal revenue sources, which are susceptible to accrual, include federal grants and shared revenues (which include State appropriations). Revenues applicable to expenditure-driven programs, however, may be accrued based on the unexecuted portion of contracts for goods and services. Expenditures are generally recognized under the modified accrual basis of accounting when the related liability is incurred. The exception to this general rule is that certain long-term obligations are recognized when due rather than when incurred.

E. Cash, Cash Equivalents and Investments

The State Depository Board is designated by State law as the oversight board for the State of Georgia's cash management and investment policies. The Office of Treasury and Fiscal Services (OTFS) acts as the administrative agent of the State Depository Board. The policy of the State of Georgia is to maximize the protection of State funds on deposit while accruing an advantageous yield on those funds in excess of those required for current operating expenditures (Official Code of Georgia Annotated [O.C.G.A.] Section 50-17-51). The State Depository Board may permit any department, board, bureau or other agency to invest funds collected directly by such organization in short-term time deposit agreements.

NOTES TO THE FINANCIAL STATEMENTS

JUNE 30, 2008

Note 1. Summary of Significant Accounting Policies (continued)

Except for amounts earned on investments of the SHBP, GRHBF and those on restricted funds, the interest income of those short-term time deposit agreements must be remitted to the Director of the OTFS as revenues of the State of Georgia.

As a matter of general practice, however, State funds of any department, board, bureau or other agency in excess of current operating needs are required to be deposited with the Director of the OTFS for the purposes of pooled investment. Such cash is managed in pooled investment funds to maximize interest earnings. Authorized pooled investments are limited to the following in accordance with State statutes and policies of the State Depository Board:

- 1) Obligations issued by the State of Georgia or its agencies or other political subdivisions of the State.
- 2) Obligations issued or guaranteed by the United States government and its subsidiary corporations and instrumentalities or entities sanctioned or authorized by the United States government.
- 3) Prime bankers' acceptances.
- 4) Repurchase agreements.
- 5) Obligations and commercial paper issued by domestic corporations.
- 6) Obligations of industrialized foreign governments.
- 7) Obligations issued, assumed or guaranteed by the International Bank for Reconstruction and Development or the International Financial Corporation.
- 8) Certificates of deposit.

Pooled assets and other deposits of the Department of Community Health are categorized on the statement of net assets as follows:

Cash and Cash Equivalents include currency on hand, demand deposits with banks and other financial institutions and funds in transit from other spending units. Cash and cash equivalents also include short-term, highly liquid investments with maturities of three months or less from the date of acquisition and the Department of Community Health's investments in Georgia Fund 1.

Restricted Cash is cash held in a separate bank account to comply with federal regulations stipulating that the proceeds of federally forfeited cash, property or interest shall not be commingled with other funds of any kind. The majority of these funds are restricted for use solely for the purpose of criminal fraud investigations as described in the Federal Equitable Sharing Agreement entered into by the Department of Community Health and for the purpose of assisting nursing home facilities that have been sanctioned by the Centers for Medicare and Medicaid Services (CMS). Restricted cash also includes amounts held in escrow under the terms of contractual agreements.

Investments are defined as those financial instruments with terms in excess of three months from the date of purchase and certain other securities held for the production of revenue.

Health Insurance Fund Portfolio

As of June 30, 2008, the Health Insurance Fund Portfolio investments consist of shares of Georgia Fund 1, shares of the Georgia Extended Asset Pool and a separately managed cash concentration account. The GRHBF has a separate portfolio that is managed by the Division of Investment Services of the Teachers Retirement System of Georgia and the Employees' Retirement System of Georgia. These investments are recorded at fair value. Fair value is determined based on market value.

The duration of the Health Insurance Fund Portfolio at June 30, 2008 was .64 years.

NOTES TO THE FINANCIAL STATEMENTS

JUNE 30, 2008

Note 1. Summary of Significant Accounting Policies (continued)

Georgia Fund 1

Georgia Fund 1 (the Pool) is a combination of local and State government investment pools. The Pool is a stable net asset value investment pool which follows Standard and Poor's criteria for AAAm rated money market funds. The Pool is not registered with the Securities and Exchange Commission (SEC) as an investment company, but does operate in a manner consistent with the SEC's Rule 2a7 of the Investment Company Act of 1940. The Pool's primary objectives are safety of capital, investment income, liquidity and diversification while maintaining principal. Net asset value (NAV) is calculated daily and reported to the rating agency weekly to ensure stability. The Pool distributes earnings (net of management fees) on a monthly basis and values participants' shares sold and redeemed at the Pool's share price, \$1.00 per share. Pooled cash and cash equivalents and investments are reported at cost. The Pool does not issue any legally binding guarantees to support the value of the shares. Participation in the Pool is voluntary and deposits consist of funds from local governments, operating and trust funds of State agencies, colleges and universities and current operating funds of the State's general fund. Investments in the Pool are directed toward short-term instruments such as U. S. Treasury obligations, securities issued or guaranteed as to principal and interest by the U. S. government or any of its agencies or instrumentalities, bankers' acceptances and repurchase agreements.

Based on Standard and Poor's criteria for AAA rated funds, weighted average maturity (WAM) is 60 days; however, OTFS's internal policy limits WAM to 45 days. The WAM for the Pool on June 30, 2008 was 40 days. The Department of Community Health does not have any risk exposure related to investments in derivatives or similar investments in the Pool, as the investment policy of the OTFS does not provide for investments in derivatives or similar investments through the Pool.

Georgia Extended Asset Pool

The Georgia Extended Asset Pool (the Asset Pool) is a variable net asset value investment pool which follows Standard and Poor's criteria for AAAf rated funds. The Asset Pool is not registered with the SEC as an investment company. The Asset Pool's primary objective is the prudent management of public funds on behalf of the State of Georgia and local governments seeking income higher than money market rates. NAV is calculated daily to determine current share price. NAV is calculated by taking the closing fair value of securities owned plus other assets and subtracting liabilities. The remainder is then divided by the total number of shares outstanding to compute NAV per share (current share price). The Asset Pool distributes earnings (net of management fees) on a monthly basis and determines participants' shares sold and redeemed based on the current share price, which at June 30, 2008, was at \$2.03 per share. The OTFS hired a third party bank, State Street, to perform custody and valuation services to include calculation of the NAV. Pooled cash and cash equivalents and investments are reported at fair value. The Asset Pool does not issue any legally binding guarantees to support the value of the shares. Participation in the Asset Pool is voluntary and deposits consist of funds from local governments, operating and trust funds of State agencies and current operating funds of the State's general fund. Investments in the Asset Pool consist generally of securities issued or guaranteed as to principal and interest by the U. S. government or any of its agencies or instrumentalities, bankers' acceptances and repurchase agreements. The average investment duration of the Asset Pool at June 30, 2008 was 0.81 years.

Georgia Retiree Health Benefit Fund Portfolio

Short-Term - Short-term investments are authorized in the following instruments:

- Repurchase and reverse repurchase agreements, whereby the system and broker exchange cash
 for direct obligations of the U. S. government or in obligations unconditionally guaranteed by the
 agencies of the U. S. government or U. S. corporations. The system or broker promises to repay
 the cash received, plus interest, at a specific date in the future in exchange for the same securities.
- U. S. Treasury obligations with varying terms up to 360 days.

NOTES TO THE FINANCIAL STATEMENTS

JUNE 30, 2008

Note 1. Summary of Significant Accounting Policies (continued)

Other short-term securities authorized, but not currently used, are:

- Commercial paper, with a maturity of 180 days or less. Commercial paper is an unsecured
 promissory note issued primarily by corporations for a specific amount and maturing on a
 specific day. The System considers for investment only commercial paper of the highest quality,
 rated P-1 and/or A-1 by national credit rating agencies.
- Master notes, an overnight security administered by a custodian bank and an obligation of a corporation whose commercial paper is rated P-1 and/or A-1 by national credit rating agencies.

Investments in commercial paper or master notes are limited to no more than \$100 million in any one name.

Long-Term

Fixed income investments are authorized in U. S. and foreign government obligations with terms up to 30 years.

Equity securities are also authorized for investment as a complement to the System's fixed-income portfolio and as a long-term inflation hedge. By statute, no more than 60 percent of the total invested assets on a historical cost basis may be placed in equities and no more than five percent in any one corporation. By statute, no more than 15 percent of the total invested assets on a historical cost basis may be placed in international equities. Equity holdings in any one corporation may not exceed five percent of the outstanding equity of the issuing corporation. Subject to the above limitation, securities may be owned in the form of exchange traded funds.

The following long-term securities authorized but not currently used, are:

Fixed income investments in the following instruments:

- Obligations unconditionally guaranteed by agencies of the U. S. government with terms up to 30 years.
- Corporate bonds with at least an "A" rating by a national rating agency and limited to no more than five percent of total System assets in any one name. Maturities of these securities vary up to a period of 40 years.
- Private placements are authorized under the same general restrictions applicable to corporate bonds.

Mortgage investments are authorized to the extent that they are secured by the first mortgages on improved real property located in the State of Georgia having a loan-to-value ratio no higher than 75 percent. Mortgages, as a group, cannot exceed 10 percent of total assets or one percent for any one loan.

In addition, large retirement systems have restrictions as to the concentration of investments in corporations and equities and additional stipulations exist related to decreases in a fund's asset value.

The Department of Community Health maintains a Cash Concentration Account through the OTFS which is used to concentrate money from multiple deposit accounts in order to invest excess cash. For additional disclosures related to cash, cash equivalents and investments, see Note 2.

NOTES TO THE FINANCIAL STATEMENTS

JUNE 30, 2008

Note 1. Summary of Significant Accounting Policies (continued)

F. Accounts Receivable

The State Appropriation receivable consists of funds appropriated and allotted to the Department of Community Health by the General Assembly of Georgia that have not been drawn down from the OTFS as of June 30, 2008. Receivables reported as intergovernmental-federal result from expenditures incurred by the Department of Community Health for which all eligibility requirements have been met that are related to federal grants and entitlements. Reimbursement for these expenditures has not been received from the federal government as of June 30, 2008. Management has determined the State Appropriation receivable and the intergovernmental-federal receivables to be fully collectible at June 30, 2008. Therefore, no provision for uncollectible amounts has been reported for such receivables.

The Constitution of the State of Georgia precludes the Department of Community Health from forgiving certain debts due the State in the absence of statutory exception. Although the Department of Community Health has implemented policies and procedures for continued collection efforts, significant claim refunds due cannot be deleted from the accounting records of the Department of Community Health. A contra-asset valuation account has been established to indicate the portion of claim refunds due and estimated to be uncollectible in excess of the statutory limit, which cannot be legally written off (\$100.00 for governmental activities; \$400.00 for business – type activities).

G. Capital Assets

Capital assets purchased or acquired are carried at historical cost or estimated historical cost and consist of equipment. Contributed assets are recorded at fair market value as of the date received. Capital assets are defined by the Department of Community Health as assets with an initial individual cost of more than \$5,000 and an estimated useful life in excess of two years. Depreciation on capital assets is provided on the straight-line basis over the asset's useful life generally three to five years.

H. Compensated Absences/Sick Leave

The Department of Community Health accrues accumulated unpaid vacation and associated employee-related costs when earned (or estimated to be earned) by the employee. For the enterprise fund and the department-wide financial statements, the entire liability is accrued within the current period. The compensated absences are not considered matured and therefore, are not a governmental fund liability. The compensated absences liability represents a reconciling item between the fund level and department-wide presentations for the governmental fund.

Employees earn annual leave ranging from 10 to 14 hours each month depending upon the employee's length of continuous State service with a maximum accumulation of 45 days. Employees are paid for unused accumulated annual leave upon retirement or termination of employment. Compensated absences reported by the Department of Community Health are charged to the health and welfare function for each fund type and activity.

Sick leave does not vest with the employee. Unused accumulated sick leave is forfeited upon retirement or termination of employment. However, certain employees who retire with 120 days or more of forfeited annual and sick leave are entitled to additional service credit in the Employees' Retirement System of Georgia. Funds are provided in the appropriation of State funds each fiscal year to cover the cost of annual leave of terminated employees. Employees earn 10 hours of sick leave each month with a maximum accumulation of 90 days.

I. Fund Balances

Reservations of fund balances represent amounts that are not appropriable for expenditure or are legally segregated for a specific future use. See Note 9 for classifications of fund balance.

NOTES TO THE FINANCIAL STATEMENTS

JUNE 30, 2008

Note 1. Summary of Significant Accounting Policies (continued)

J. Net Assets

The department-wide, proprietary fund and fiduciary fund financial statements utilize a net asset presentation. The statement of net assets is intended to show net assets categorized as investment in capital assets (net of related debt), restricted and unrestricted. When both restricted and unrestricted resources are available for use, the Department of Community Health's policy is to use restricted resources first then unrestricted resources as needed.

Invested in Capital Assets (net of related debt) – Net assets which are associated with non-liquid, capital assets are reported less outstanding capital asset related debt. The net related debt is the debt less the outstanding liquid assets and any associated unamortized cost.

Restricted Net Assets – Net assets are reported as restricted when constraints are externally imposed by creditors or imposed by law.

Unrestricted Net Assets – Net assets are reported as unrestricted when they do not meet the definition of "restricted" or "invested in capital assets, net of related debt."

K. Related Party Transactions

During the normal course of business, the Department of Community Health provides services to various agencies and departments of the State. As an organizational unit of the State and a substantial component of the primary government's financial statements, the relationship with other parties of the State is so pervasive that disclosure of the relationship alone is sufficient.

L. Interfund Transactions

Interfund transactions are reflected as either loans, services provided, reimbursements or transfers. Loans are reported as receivables and payables as appropriate and are subject to elimination upon consolidation. Services provided, deemed to be at market or near market rates, are treated as revenues and expenditures/expenses. Reimbursements occur when one fund incurs a cost, charges the appropriate benefiting fund and reduces its related cost as a reimbursement. All other interfund transactions are treated as transfers. Transfers between governmental or proprietary funds are netted as part of the reconciliation to the department-wide columnar presentation. The Department of Community Health has the following types of interfund transactions:

Quasi-external transactions for services rendered by one fund to another are accounted for as revenues by the recipient fund and expenditures or expenses by the disbursing fund.

Transfers are recorded for all other interfund transactions.

M. Estimates

The preparation of financial statements in conformity with accounting principles generally accepted in the United States of America requires management to make estimates and assumptions that affect the reported amounts of assets and liabilities at the date of the financial statements as well as the reported amounts of revenues and expenditures/expenses during the reporting period. Actual results could differ from those estimates.

NOTES TO THE FINANCIAL STATEMENTS

JUNE 30, 2008

900,172,711.81

Note 2. Deposits and Investments

Total cash, cash equivalents and investments as of June 30, 2008 for the Department of Community Health's governmental, business-type activities and fiduciary fund are summarized as follows:

Deposits and Investments:		
Amounts Included as Deposits (Overdraft) in Bank	\$	(69,974,834.15)
Amounts Included as Deposits in OTFS		25,749,604.60
Amounts Deposited in Georgia Fund 1		587,448,751.07
Amounts Deposited in Georgia Extended Asset Pool		127,404,243.42
Amounts Invested in Cash Equivalents		64,906,040.29
Amounts Invested in Bonds		68,830,557.65
Amounts Invested in Common Stock		95,808,348.93
	<u>\$</u>	900,172,711.81
As Reported in the Statement of Net Assets:		
Cash, Cash Equivalents and Investments	\$	777,611,566.03
Cash, Cash Equivalents and Investments - Restricted		25,749,604.60
Cash Overdraft		(79,405,041.48)
	\$	723,956,129.15
As Reported in the Statement of Fiduciary Net Assets		176,216,582.66

A. Deposits

Custodial Credit Risk – For deposits, custodial credit risk is the risk that in the event of a bank failure, the Department of Community Health's deposits may not be returned. At year-end, the carrying amounts of the Department of Community Health's deposits (overdraft) totaled \$(69,974,834.15) and the bank balances were \$20,178,169.37.

As of June 30, 2008, \$19,878,169.37 of the Department of Community Health's bank balance of \$20,178,169.37 was exposed to custodial credit risk as follows:

Uninsured and Uncollateralized	\$ 19,878,169.37
Insured	300,000.00
Total Bank Balances	\$ 20,178,169.37

The uninsured, uncollateralized bank balance of \$19,878,169.37 primarily represents outstanding checks and electronic fund transfers that have not cleared the bank as of June 30, 2008.

NOTES TO THE FINANCIAL STATEMENTS

JUNE 30, 2008

Note 2. Deposits and Investments (continued)

B. Investments

The carrying amount of the Department of Community Health's investment balances as of June 30, 2008, shown below is maintained in an investment pool by the OTFS and is not subject to risk categorization. The Georgia Fund 1 investment pool is included in "cash and cash equivalents" on the statement of net assets.

		Weighted	
		Average	Duration
Type of Investment	Fair Value	Maturity (Days)	(Years)
Georgia Fund 1	\$ 587,448,751.07	40.00	0.120
Georgia Extended Asset Pool	127,404,243.42		0.810
Cash Concentration	53,331,040.29		0.003
Repurchase Agreements	11,575,000.00		0.003
Corporate and Other Bonds	68,830,557.65		5.247
Total Fixed Income Investments	\$ 848,589,592.43		
Common Stock	05 909 249 02		
Common Stock	95,808,348.93		
Total Fair Value	\$ 944,397,941.36		
	<u> </u>		

Interest Rate Risk – Interest rate risk is the risk that changes in interest rates may adversely affect an investment's fair value. The Department of Community Health does not have a formal investment policy that limits investment maturities as a means of managing its exposure to fair value losses arising from increasing interest rates. It relies on the policy of the State to maximize the protection of State funds while accruing an advantageous yield on those funds in excess of those required for current operating expenditures. The State manages interest rate risk by attempting to match investments with expected cash requirements.

Credit Quality Risk – Credit quality risk is the risk that an issuer or other counterparty to an investment will not fulfill its obligations. State law limits investment in U. S. Treasury Bills and notes, obligations issued by federal financial institutions and repurchase agreements collateralized by authorized securities. The Department of Community Health has no investment policy that would further limit its investment choices. As stated above, the Department of Community Health relies on the policy of the State as a whole. As of June 30, 2008, Standard and Poor's rated the Department of Community Health's investment in the Georgia Fund 1 as AAAm and the Georgia Extended Asset Pool as AAAf.

Custodial Credit Risk – For an investment, custodial credit risk is the risk that in the event of the failure of the counterparty, the Department of Community Health will not be able to recover the value of its investments or collateral securities that are in the possession of the outside party. The Department of Community Health has no policy on custodial credit risk.

Concentration of Credit Risk – Concentration of credit risk is the risk of loss attributable to the magnitude of investment in a single issuer.

NOTES TO THE FINANCIAL STATEMENTS

JUNE 30, 2008

Note 3. Accounts Receivable

At June 30, 2008, receivables – other arising from governmental activities are reported as follows:

	Receivables - Other	Allowance Amount	Receivables - Other (Net of Allowances for Uncollectibles)
Interim payments to providers and other receivables Direct billings for services provided	\$ 71,237,924.07	\$ (19,241,708.00)	\$ 51,996,216.07 74,355,869.19
	\$ 145,593,793.26	\$ (19,241,708.00)	\$ 126,352,085.26

At June 30, 2008, the accounts receivable for business-type activities are reported as follows:

	Receivables - Other	Allowance Amount	Receivables - Other (Net of Allowances for Uncollectibles)
Contributions receivable Claims refunds due	\$ 39,828,287.05 4,687,470.79	\$ - (3,805,000.61)	\$ 39,828,287.05 882,470.18
	\$ 44,515,757.84	\$ (3,805,000.61)	\$ 40,710,757.23

At June 30, 2008, the allowance for uncollectible interim payments to providers and claim refunds due to the governmental fund was determined to be \$19,241,708.00. The allowance for uncollectible claim refunds due to enterprise fund was determined to be \$3,805,000.61.

Note 4. Capital Assets

The following is a summary of equipment presented in the statement of net assets in the governmental activities column at June 30, 2008:

	Balance at July 1, 2007	Additions and Adjustments	Deletions and Adjustments	Balance at June 30, 2008
Governmental Activities: Depreciable Capital Assets Equipment Accumulated Depreciation Equipment	\$ 1,646,113.01 1,172,075.38	\$ 268,343.50 320,921.30	\$ 273,504.05 182,681.60	\$ 1,640,952.46 1,310,315.08
	\$ 474,037.63	\$ (52,577.80)	\$ 90,822.45	\$ 330,637.38

The investment in capital assets includes equipment, furniture and fixtures. All capital outlays and depreciation were charged to the health and welfare function.

NOTES TO THE FINANCIAL STATEMENTS

JUNE 30, 2008

Note 5. Interfund Transfers

During the year, the SHBP made a transfer of \$57,290,182.00 from the enterprise fund to the GRHBF. The amount transferred was made available to the Division of Investment Services of the Teachers Retirement System of Georgia and the Employees' Retirement System of Georgia for long term investment.

The composition of interfund balances as of June 20, 2008, is as follows:

	Due to/from Other Funds
Included in Accounts Payable and Other Accruals: Proprietary Fund – Enterprise Fund	\$ (53,140,253.68)
Included in Receivables – Other, Net of Allowance for Uncollectibles: Fiduciary Fund	\$ 53,140,253.68

Note 6. Operating Leases

The Department of Community Health has entered into certain agreements to lease equipment, which are classified for accounting purposes as operating leases. These cancelable leases generally contain provisions that, at the expiration date of the original term of the lease, the Department of Community Health has the option of renewing the lease on a year-to-year basis. Total expenditures for the rental of equipment under such leases were \$ 123,622.68 for the year ended June 30, 2008. The future minimum commitments for operating leases as of June 30, 2008 are listed below.

Fiscal year ending June 30,	
2009	\$ 84,202.56
2010	29,273.54
2011	12,538.37
2012	6,361.20
2013	
	\$ 132,375.67

Note 7. Long-Term Obligations

The following is a summary of changes in long-term obligations during the fiscal year:

	Balance at July 1, 2007	Additions and Adjustments	Deductions and Adjustments	Balance at June 30, 2008	Due within one year	
Governmental Activities: Compensated Absences	\$ 2,231,950.99	\$	\$ 36,144.35	\$ 2,195,806.64	\$ 949,427.56	
Business-Type Activities: Compensated Absences	\$ 247,263.71	\$	\$ 143.95	\$ 247,119.76	\$ 125,531.87	

NOTES TO THE FINANCIAL STATEMENTS

JUNE 30, 2008

Note 8. Contributions to the State

Contributions to the State for the fiscal year ended June 30, 2008, consist of the following:

General Fund

Office of Treasury and Fiscal Services Return of Appropriation Remittance of Collections

\$ 69,344,281.39 278,543,378.07

\$ 347,887,659.46

Note 9. Reservations of Fund Balances and Restricted Net Assets

Fund balance in governmental and fiduciary fund types and net assets in governmental activities are classified as follows:

Reserved/Restricted for Other Specific Purposes – funds reserved to comply with specific federal and State regulations.

Reserved for Encumbrances – funds reserved for commitments related to unperformed (executory) contracts or purchase orders for goods or services.

Reserved/Restricted for Return of Appropriations – unobligated State appropriation subject to return to the OTFS.

Reserved/Restricted for Return - State Revenue Collections – collection of specific fees mandated by statute and held for remittance to the OTFS.

Held in Trust – held in trust for the benefit of individuals or other governments.

Note 10. Risk Management

Public Entity Risk Pool - The Department of Community Health's business-type activities internally administers for the State of Georgia a program of health benefits for the employees of units of government of the State of Georgia, units of county government and local education agencies located within the State of Georgia. This plan is funded by participants covered in the plan, by employers' contributions paid by the various units of government participating in the plan and appropriations by the General Assembly of Georgia. The Department of Community Health has contracted with Blue Cross Blue Shield of Georgia, Cigna, United Health Care and Express Scripts to process claims in accordance with the SHBP as established by the Board of Community Health.

Other Risk Management - The Department of Community Health is exposed to various risks of loss related to torts; theft of, damage to and destruction of assets; errors and omissions; and injuries to employees. The State of Georgia utilizes self-insurance programs established by individual agreement, statute or administrative action, to provide property insurance covering fire, extended coverage and automobile insurance and to pay losses that might occur from such causes; liability insurance for employees against personal liability for damages arising out of performance of their duties; survivors' benefits for eligible members of the Employees' Retirement System; consolidating processing of unemployment compensation claims against State agencies and the payment of sums due to the Department of Labor; and workers' compensation insurance coverage for employees of the State and for the receipt of benefits as prescribed by the workers' compensation statutes of the State of Georgia. These self-insurance funds are accounted for as internal service funds of the State of Georgia where assets are set aside for claim settlements.

NOTES TO THE FINANCIAL STATEMENTS

JUNE 30, 2008

Note 10. Risk Management (continued)

The majority of the risk management programs are funded by assessments charged to participating organizations. A limited amount of commercial insurance is purchased by the self-insurance funds applicable to property, employee and automobile liability, fidelity and certain other risks to limit the exposure to catastrophic losses. Otherwise, the risk management programs service all claims against the State for injuries and property damage.

Financial information relative to the self-insurance funds will be presented in the State of Georgia Comprehensive Annual Financial Report for the year ended June 30, 2008.

The Department of Community Health's estimated fiscal year end liability includes an estimate for claims that have been incurred, but not reported, which is computed by both the Department of Community Health and its actuaries. Liabilities are reported when it is probable that a loss has occurred and the amount of that loss can be reasonably estimated. Estimates of liabilities for incurred, (both reported and unreported) but unpaid claims are actuarially determined based on estimates of the ultimate cost of settling claims, using past experience adjusted for current trends and any other factors that would modify past experience. Because actual claim liabilities depend on such factors as inflation, changes in legal doctrines and damage awards, the process used in computing claim liabilities may not result in an exact amount. Claim liabilities are evaluated periodically to take into consideration recently settled claims, the frequency of claims and other economic and social factors.

The Department of Community Health utilizes third party administrators to process Medicaid, PeachCare and State employee health benefit claims. Agreements between individual administrators and the Department of Community Health are for the processing of specific claim types. If an administrator was unable to continue processing claims for the Department of Community Health under such an agreement, the Department of Community Health's ability to adjudicate such claims in the short-term could be threatened.

A reconciliation of total claim liabilities for fiscal years ended June 30, 2008 and 2007 for governmental activities, business-type activities and fiduciary funds is shown below:

	Government	al Activities	Business-Ty	pe Activities	Fiduciary Funds		
	Fiscal Year Ended June 30, 2008	Fiscal Year Ended June 30, 2007	Fiscal Year Ended June 30, 2008	Fiscal Year Ended June 30, 2007	Fiscal Year Ended June 30, 2008	Fiscal Year Ended June 30, 2007	
Unpaid claims and claim adjustments, July 1	\$ 741,480,437.00	\$ 829,500,000.00	\$ 179,907,044.67	\$ 221,523,000.00	\$ 47,574,000.00	\$ -	
Incurred claims and claim adjustment expenses - provisions for insured events of the current year	7,555,599,274.14	7,256,398,759.68	1,804,920,869.97	1,837,328,747.17	517,229,636.89	396,314,326.64	
Payments-claims and claim adjustment expenses attributable to insured events of the current year and of prior years	(7,622,484,558.14)	_(7,378,198,759.68)	(1,784,475,131.49)	(1,900,727,747.17)	(512,132,817.61)	(348,740,326.64)	
Unpaid claims and claim adjustments, June 30	\$ 674,595,153.00	\$ 707,700,000.00	\$ 200,352,783.15	\$ 158,124,000.00	\$ 52,670,819.28	\$ 47,574,000.00	
Direct billings for services provided		33,780,437.00		21,783,044.67			
	\$ 674,595,153.00	\$ 741,480,437.00	\$ 200,352,783.15	\$ 179,907,044.67	\$ 52,670,819.28	\$ 47,574,000.00	

The above liabilities include an actuarial estimate for claims incurred, but not reported based on analyses of historical data.

NOTES TO THE FINANCIAL STATEMENTS

JUNE 30, 2008

Note 11. Deferred Compensation Plan

The State of Georgia offers its employees a deferred compensation plan created in accordance with Internal Revenue Code Section 457. The plan, available to employees of the State of Georgia and county health departments, permits participants to defer a portion of their salary until future years. The Department of Community Health makes no contributions to the plan. Participants choose the option or options in which they wish to participate. Deferred compensation is not available to participants until termination, retirement, death or unforeseeable emergency. All amounts of compensation deferred under the plan, all property and rights purchased with those amounts and all income attributable to those amounts, property or rights are (until paid or made available to the participant or beneficiary) solely the property or rights of the State of Georgia, subject only to the claims of the State's general creditors. Participants' rights under the plan are equal to those of general creditors of the State of Georgia in an amount equal to the fair market value of the deferred account of each participant. Financial information relative to the plan will be presented in the State of Georgia Comprehensive Annual Financial Report for the year ended June 30, 2008.

Note 12. Georgia Retiree Health Benefit Fund

The Department of Community Health administers a defined benefit post-employment healthcare plan – Georgia Retiree Health Benefit Fund (GRHBF). The plan assets may be used solely for the payment of benefits to or on behalf of plan members or their beneficiaries and plan administrative expenses. In accordance with the provisions of GASB No. 43, *Financial Reporting for Postemployment Benefit Plans Other than Pension Plans*, the Department of Community Health created a separate trust fund in which employer contributions for future retiree health costs may be accumulated and invested.

A. Summary of Significant Accounting Policies

Basis of Accounting – GRHBF's financial statements are prepared using the accrual basis of accounting. Plan member deductions and employer contributions are recognized in the period in which they are due. Benefits and refunds are recognized when due and payable in accordance with the terms of the plan.

B. Plan Descriptions and Membership Information

Plan Description – GRHBF is a cost sharing multiple-employer defined benefit post-employment healthcare plan that covers retired employees of the State including all departments, agencies and local school systems. GRHBF provides health insurance benefits to eligible retirees and their qualified beneficiaries through the health insurance plan for State employees. The Official Code of the State of Georgia (O.C.G.A.) assigns the authority to establish and amend the benefit provisions of the employees' health insurance plan (includes benefits for retirees) to the Board of Community Health.

Membership Information – Membership of the plan consisted of the following at June 30, 2008:

Retirees and beneficiaries receiving benefits	85,997
Terminated plan members entitled to but not yet receiving benefits	405
Active plan members	262,429
Total members	348,831
Number of participating employers	255

NOTES TO THE FINANCIAL STATEMENTS

JUNE 30, 2008

Note 12. Georgia Retiree Health Benefit Fund (continued)

C. Funding Policy, Funding Progress and Funded Status—GRHBF

The plan is currently funded on a pay-as-you go basis.

The contribution requirements of plan members and participating employers are established by the Board of Community Health in accordance with current appropriation and may be amended by the Board. Contributions of plan members or beneficiaries receiving benefits vary based on plan election, dependent coverage, and Medicare eligibility and election. On average, plan members pay approximately 25 percent of the cost of health insurance coverage.

Participating State employers are statutorily required to contribute in accordance with the employer contribution rate established by the Board. This contribution rate is established to fund both the active and retired employee health insurance plans based on projected pay-as-you-go financing requirements. The combined rate for the active and retiree plans (pay-as-you go basis) for the fiscal year ended June 30, 2008, was 18.534 percent of covered payroll. An additional contribution of 4.309 percent of covered payroll was required by the Board for fiscal year 2008; 11 months of this additional contribution will be deposited into GRHBF to prefund retiree benefits. Such additional contribution amounts are determined annually by the Board in accordance with the state plan for other post-employment benefits and subject to appropriation. The Department of Community Health's contribution for the health insurance plan for the fiscal year ended June 30, 2008, was \$5,396,376.82, which equaled the required contribution.

The funded status of GRHBF as of the most recent actuarial valuation date is as follows:

Actuarial Valuation Date	Actuarial Value of Assets (a)	Actuarial Accrued Liability (AAL) (b)	Unfunded AAL (UAAL) (b-a)	Funded Ratio (a/b)	Covered Payroll (c)	UAAL as a Percentage of Covered Payroll (b-a/c)
6/30/2007	\$ -	\$ 16,472,440,767	\$ 16,472,440,767	0.00%	\$ 13,141,956,000	125.3%

Actuarial valuations of an ongoing plan involve estimates of the value of reported amounts and assumptions about the probability of occurrence of events far into the future. Examples include assumptions about future employment, mortality, and the healthcare cost trend. Actuarially determined amounts are subject to continual revision as actual results are compared with past expectations and new estimates are made about the future. The schedule of funding progress, presented as required supplementary information following the notes to the financial statements, presents trend information about whether the actuarial values of plan assets are increasing or decreasing over time relative to the actuarial accrued liabilities for benefits.

The accompanying schedule of employer contributions presents trend information about the amounts contributed to the plan by employers in comparison to the Annual Required Contribution (ARC), an amount that is actuarially determined in accordance with the parameters of GASB Statement 43. The ARC represents a level of funding that, if paid on an ongoing basis, is projected to cover normal cost for each year and amortize any unfunded actuarial liabilities (or funding excess) over a period not to exceed 30 years. Projections of benefits for financial purposes are based on the substantive plan (the plan as understood by the employer and plan members) and include the types of benefit costs between the employer and plan members to that point. The actuarial methods and assumptions used include techniques that are designed to reduce the effects of short-term volatility in actuarial accrued liabilities and the actuarial value of assets, consistent with the long-term perspective of the calculations. Additional information as of the latest actuarial valuation follows:

NOTES TO THE FINANCIAL STATEMENTS

JUNE 30, 2008

Note 12. Georgia Retiree Health Benefit Fund (continued)

Valuation date	June 30, 2007
Actuarial cost method	Projected Unit Credit
Amortization method	Level percentage of pay, open
Asset valuation method	Market Value of Assets
Remaining amortization period	30 years
Actuarial assumptions: Investment rate of return* Healthcare cost trend rate* Ultimate trend rate	4.5% 9.5% 5.0%
Year of ultimate trend rate	2014

^{*}Includes an inflation assumption of 3.75%

Note 13. Contingencies

Amounts received or receivable from grantor agencies are subject to audit and review by grantor agencies, principally the federal government. This could result in a request for reimbursement by the grantor agency for any expenditures which are disallowed under grant terms. The Department of Community Health believes that such disallowances, if any, will be immaterial to its overall financial position. However, the availability of future federal State Children's Health Insurance Program (SCHIP) funds is dependent on Congress reauthorizing the SCHIP legislation or passing a continuing resolution.

As part of providing healthcare benefits under the Medicaid and SCHIP programs, the Department of Community Health contracts with various managed care providers. Those providers include Wellcare, a national provider of government sponsored health plans. The Wellcare National Headquarters is currently under federal investigation. The Department of Community Health is not aware of any resulting adverse impact on Wellcare's Georgia Families operations.

Litigation, claims and assessments filed against the Department of Community Health, if any, are generally considered to be actions against the State of Georgia. Accordingly, significant litigation, claims and assessments pending against the State of Georgia are disclosed in the State of Georgia Comprehensive Annual Financial Report for the year ended June 30, 2008.

Note 14. Retirement Systems

A. Employees' Retirement System of Georgia -

Plan Description

The Department of Community Health participates in the Employees' Retirement System of Georgia (ERS), a single-employer defined benefit pension plan established by the General Assembly of Georgia for the purpose of providing retirement allowances for employees of the State of Georgia. A "defined benefit plan" differs from a "defined contribution plan" in that benefits are based on a formula that include salary and length of service regardless of any other factors. ERS is directed by a Board of Trustees and has the powers and privileges of a corporation. ERS acts pursuant to statutory direction and guidelines, which may be amended prospectively for new hires but for existing members and beneficiaries may be amended in some aspects only subject to potential application of certain constitutional restraints against impairment of contract. ERS issues a publicly available financial report that includes the applicable financial statements and required supplementary information. The report may be obtained at the ERS offices.

NOTES TO THE FINANCIAL STATEMENTS

JUNE 30, 2008

Note 14. Retirement Systems (continued)

Benefits

The benefit structure of ERS is established by the Board of Trustees under statutory guidelines, which were significantly modified on July 1, 1982. Unless the employee elects otherwise, an employee who currently maintains membership with ERS based upon State employment that started prior to July 1, 1982, is an "old plan" member subject to the plan provisions in effect prior to July 1, 1982. All other members are "new plan" members subject to the modified plan provisions. (A different plan for new hires and electing members will take effect January 1, 2009, with both defined benefit and defined contribution aspects.)

Under both the old and new plans now existing, a member may "vest" after completion of 10 years of creditable service and retire after attainment of age 60, or 30 years of creditable service regardless of age. Additionally, there are some provisions allowing for early retirement after 25 years of creditable service for members under age 60.

Retirement benefits paid to members are based upon a formula adopted by the Board of Trustees for such purpose. The formula considers the monthly average of the member's highest 24 consecutive calendar months of salary, the number of years of creditable service, and the member's age at retirement. Post-retirement cost-of-living adjustments may be made to members' benefits. The normal retirement pension is payable monthly for life; however, options are available for distribution of the member's monthly pension, at reduced rates, to a designated beneficiary upon the member's death. Death and disability benefits are also available through ERS. ERS with the State Employees' Assurance Department administers a separate Group Term Life Insurance program for retirees and employees.

In addition, the ERS Board of Trustees created the Supplemental Retirement Benefit Plan (SRBP) effective January 1, 1998. The SRBP was established as a qualified governmental excess benefit plan in accordance with Section 415 of the Internal Revenue Code (IRC) as a portion of ERS. The purpose of the SRBP is to provide retirement benefits to employees covered by ERS whose benefits are otherwise limited by IRC Section 415.

Funding Policy and Actual Contributions

Employee contribution rates are set by law. In order to assure actuarial soundness, the minimum annual employer contribution is determined, appropriated and paid by employers under minimum funding standards as required by law. Member contributions under the old plan are four percent of annual compensation up to \$4,200, plus six percent of annual compensation in excess of \$4,200. Of these member contributions, the employee pays the first 1.25 percent, and the employer pays the remainder on behalf of the employee. Under the new plan, member contributions consist solely of 1.25 percent of annual compensation paid by the employee. The Department of Community Health also is required to contribute at a specified percentage of active member payroll established by the Board of Trustees determined annually in accordance with actuarial valuation and minimum funding standards as provided by law. For the fiscal year ended June 30, 2008, the ERS contribution rate for the Department of Community Health was 10.41 percent for new plan employees and 5.66 percent for old plan employees (exclusive of the contributions on behalf of old plan employees as described above). The required contribution for fiscal year ended June 30, 2008 was determined as part of the June 30, 2005, actuarial valuation. Employer contributions are also made on amounts paid for accumulated leave to retiring employees. Total employer contributions to the ERS made during fiscal year 2008 totaled \$2,615,574.02. The Department of Community Health contributed \$359,462.14 on behalf of old plan employees and \$2,256,111.88 on behalf of new plan employees.

B. Georgia Defined Contribution Plan -

Plan Description

Certain employees of the Department of Community Health participate in the Georgia Defined Contribution Plan (GDCP), a single-employer defined contribution plan established by the General Assembly of Georgia for the purpose of providing retirement allowances for State employees who are not members of a public retirement or pension system. GDCP is administered by the ERS Board of Trustees. ERS issues a publicly available financial report that includes the financial statements and disclosures applicable to GDCP.

NOTES TO THE FINANCIAL STATEMENTS

JUNE 30, 2008

Note 14. Retirement Systems (continued)

Benefits

A member may retire and elect to receive periodic payments after attainment of age 65. The payment will be based upon mortality tables and interest assumptions to be adopted by the Board. If a member has less than \$3,500 credit to his/her account, the Board has the option of requiring a lump sum distribution to the member in lieu of making periodic payments. Upon the death of a member, a lump sum distribution equaling the amount credited to his/her account will be paid to the member's designated beneficiary. Benefit provisions of GDCP are established and may be amended by State statute.

Contributions Required and Contributions Made

Member contributions are 7.5 percent of gross salary. There are no employer contributions. Contribution rates are established and may be amended by State statute. Earnings are credited to each member's account in a manner established by the Board. Upon termination of employment, the amount of the member's account is refundable upon request by the member. Total contributions by employees during the fiscal year ended June 30, 2008, were \$74,630.02, which represents 7.5 percent of covered payroll. These contributions met the requirements of the plan.

C. Teachers' Retirement System -

Plan Description

Certain employees of the Department of Community Health participate in the Teachers Retirement System (TRS), a cost-sharing multiple-employer defined benefit pension plan established by the General Assembly of Georgia for the purpose of providing retirement benefits for qualifying employees in educational service. A Board of Trustees comprised of active and retired members and ex-officio State employees is ultimately responsible for the administration of TRS. TRS issues a publicly available financial report that includes the applicable financial statements and required supplementary information. The report may be obtained from the Teachers Retirement System of Georgia.

Benefits

TRS provides service retirement, disability retirement, and survivor's benefits. The benefit structure of TRS is defined and may be amended by State statute. A member is eligible for normal service retirement after 30 years of creditable service, regardless of age, or after 10 years of service and attainment of age 60. A member is eligible for early retirement after 25 years of creditable service.

Normal retirement (pension) benefits paid to members are equal to two percent of the average of the member's two highest paid consecutive years of service, multiplied by the number of years of creditable service up to 40 years. Early retirement benefits are reduced by the lesser of one-twelfth of seven percent for each month the member is below age 60, or by seven percent for each year or fraction thereof by which the member has less than 30 years of service. It is also assumed that certain cost-of-living adjustments, based on the Consumer Price Index, will be made in future years. Retirement benefits are payable monthly for life. Death, disability and spousal benefits are also available.

In addition, the TRS Board of Trustees created the Supplemental Retirement Benefit Plan (SRBP) effective July 1, 1997. The SRBP was established as a qualified governmental excess benefit plan in accordance with Section 415 of the Internal Revenue Code (IRC) as a portion of TRS. The purpose of the SRBP is to provide retirement benefits to employees covered by TRS whose benefits are otherwise limited by IRC Section 415.

Funding Policy

TRS is funded by member and employer contributions as adopted and amended by the Board of Trustees in accordance with State law. Member contributions are limited by State law to not less than five or more than six percent of a member's earnable compensation. Member contributions as adopted by the Board of Trustees for the fiscal year ended June 30, 2008, were five percent of annual salary. The employer contribution rate was 9.28 percent, as recommended by the June 30, 2005, actuarial valuation in accordance with State law.

NOTES TO THE FINANCIAL STATEMENTS

JUNE 30, 2008

Note 14. Retirement Systems (continued)

Annual Pension Cost

The Annual Required Contributions and actual employer contributions from the Department of Community Health to TRS for the fiscal year ended June 30, 2008, totaled \$8,716.50. Total contributions made by employees during fiscal year 2008 amounted to \$4,696.50.

Note 15. Subsequent Events


A. Federal Deposit Insurance Coverage (FDIC)

The Department of Community Health currently has deposits with three banking institutions: Bank of America, Columbus Bank and Trust, and Wachovia Bank. At June 30, 2008, deposits at each of the banks were covered by FDIC insurance of \$100,000.00. On October 3, 2008, the Emergency Economics Stabilization Act of 2008 was enacted. This law temporarily increased FDIC coverage of its deposits from \$100,000.00 to \$250,000.00 through December 31, 2009.

To further mitigate any potential risk, the OTFS contracted with each of the banks named above to collateralize the Department of Community Health's deposits (the excess of the FDIC deposit amount of \$250,000.00). This was effective on October 17, 2008 with Bank of America, October 27, 2008 with Columbus Bank and Trust and October 29, 2008 with Wachovia Bank. As part of the agreements, the market value of securities pledged as collateral and set aside with third parties is equal to 110 percent of the Department of Community Health's deposits after deducting FDIC coverage.

B. Fair Value Reporting of Investments

The Department of Community Health's investments in stocks, securities, mutual funds and other investments are exposed to a variety of uncertainties, including interest rate, market and credit risks. Due to the level of risk associated with certain investments, it is possible that changes in the values of these investments could occur in the near term. Such changes could materially affect the amounts reported in the financial statements of the Department of Community Health.



REQUIRED SUPPLEMENTARY INFOMRATION

JUNE 30, 2008

SCHEDULE OF FUNDING PROGRESS

State Health Benefit Plan In Total										
Actuarial Valuation Date	Actuari Value (Assets (a)	Of	I	Actuarial Accrued Liability (AAL) (b)		Unfunded AAL (UAAL) (b-a)	Funded Ratio (a/b)		Covered Payroll (c)	UAAL as a Percentage of Covered Payroll (b-a/c)
6/30/2005*	\$	-	\$	15,035,226,707	\$	15,035,226,707	0.00%	\$	11,613,237,000	129.5%
6/30/2006**	\$	-	\$	19,184,355,909	\$	19,184,355,909	0.00%	\$	12,878,984,510	149.0%
6/30/2007***	\$	-	\$	16,472,440,767	\$	16,472,440,767	0.00%	\$	13,141,956,000	125.3%

Since individual Public School Employees Retirement System (PSERS) salary is not available, assumes annual salary for PSERS members of \$21,788 for 2005, \$22,605 for 2006 and \$23,453 for 2007.

SCHEDULE OF EMPLOYER CONTRIBUTIONS

State Health Benefit Plan In Total									
Year Ended June 30		Annual Required Contribution	(Actual Employer Contribution	Percentage of ARC Contributed				
2007	\$	1,583,008,024	\$	422,156,840	24.9%				

^{*} Assumptions were changed due to experience study.

^{**} Discount rate changed to reflect established financing and funding policies. Actual retiree plan elections were incorporated and future participation and coverage assumptions updated accordingly. Retiree premiums future increases assumed.

^{***} Consumer Driven Health/Medicare Advantage (CDH/MA) options offered with retiree premiums set to encourage participation in these options. Indemnity and Consumer Choice Options discontinued. Discount rate lowered from 5.0 percent to 4.50 percent.

REQUIRED SUPPLEMENTARY INFOMRATION BUDGET COMPARISON SCHEDULE – BUDGET FUND

	Original Appropriation	Final Budget	Actual	Variance Positive (Negative)
Funds Available:				
State Funds:				
State General Funds	\$ 2,428,284,558.00	\$ 2,350,437,496.00	\$ 2,317,234,526.00	\$ (33,202,970.00)
Tobacco Funds	53,823,656.00	53,823,656.00	53,823,656.00	-
Federal Funds:				
Medical Assistance Program	5,277,047,798.00	5,273,055,152.00	4,780,208,982.51	(492,846,169.49)
State Childrens Healthcare Insurance Program	241,697,809.00	289,391,206.00	252,545,065.10	(36,846,140.90)
Other Funds Total Revenues	3,227,374,166.00 \$11,228,227,987.00	3,207,933,268.40 \$ 11.174,640,778.40	3,027,747,895.24 \$ 10,431,560,124.85	(180,185,373.16) \$ (743,080,653.55)
Prior Year Reserves Available for Expenditures	235,712,700.00	490,909,344.60	498,421,177.88	7,511,833.28
Total Funds Available	\$ 11,463,940,687.00	\$11,665,550,123.00	\$10,929,981,302.73	\$ (735,568,820.27)
Expenditures:				
Department Administration and Program Support	\$ 412,593,202.00	\$ 443,889,949.00	\$ 394,935,638.71	\$ 48,954,310.29
Health Care Access and Improvement	17,948,926.00	22,803,956.00	21,356,945.68	1,447,010.32
Indigent Care Trust Fund	419,414,052.00	422,427,755.00	410,196,920.88	12,230,834.12
Medicaid: Aged, Blind and Disabled	4,323,887,807.00	4,220,054,773.00	3,706,360,230.66	513,694,542.34
Medicaid: Low-Income Medicaid	2,912,193,240.00	3,061,924,174.00	2,794,878,253.30	267,045,920.70
Nursing Home Provider Fees PeachCare	324,921,888.00 314,661,289.00	360,493,241.00 365,078,182.00	360,493,240.60 316,850,589.19	0.40 48,227,592.81
State Health Benefit Plan	2,687,375,431.00	2,717,720,901.00	2,536,492,350.21	181,228,550.79
Composite Board of Medical Examiners	2,366,731.00	2,579,071.00	2,489,829.11	89,241.89
Medical Education Board, State	1,427,409.00	1,427,409.00	1,367,308.82	60,100.18
Board Administration	591,850.00	591,850.00	571,531.28	20,318.72
Graduate Medical Education	7,212,223.00	7,212,223.00	7,123,385.06	88,837.94
Mercer School of Medicine Grant	24,560,862.00	24,560,862.00	24,560,862.00	-
Morehouse School of Medicine Grant Undergraduate Medical Education	11,247,293.00 3,538,484.00	11,247,293.00 3,538,484.00	11,247,293.00 3,538,483.70	0.30
Total Expenditures	\$11,463,940,687.00	\$11,665,550,123.00	\$10,592,462,862.20	\$ 1,073,087,260.80
Excess of Funds Available Over Expenditures			\$ 337,518,440.53	\$ 337,518,440.53
Beginning Fund Balance - July 1			567,765,459.27	
	and to Office of Transpury on	d Figural Compiners		
Unreserved, Undesignated Fund Balance (Surplus) Return Year Ended June 30, 2007	led to Office of Treasury an	d Fiscal Services	(69,344,281.39)	
Adjustments				
Prior Year Payables Prior Year Receivables			7,444,406.78	
Fund Balance Carried Forward for Benefits			6,877,733.78 (498,421,177.88)	
Ending Fund Balance - June 30, 2008			\$ 351,840,581.09	
Analysis of Fund Balance				
Reserved				
Medicaid Benefits			\$ 219,375,541.39	
Indigent Care Trust Fund Other Reserves			12,537,429.48	
Fraud and Other			18,320,924.22	
PeachCare			345,453.91	
Unreserved, Undesignated (Surplus)			101,261,232.09	
Total Ending Fund Balance - June 30, 2008			\$ 351,840,581.09	

REQUIRED SUPPLEMENTARY INFORMATION BUDGET COMPARISON SCHEDULE – BUDGET FUND REVENUES AND EXPENDITURES COMPARED TO BUDGET

FOR THE FISCAL YEAR ENDED JUNE 30, 2008

Funds Available

		Original		Final				Funds Available	Comp	pared to Budget				Expenditures Cor	mpare	d to Budget		Over/(Under)
Administration		Appropriation		Budget		Revenues		Carry-Over		Funds Available	P	ositive (Negative)		Actual	P	ositive (Negative)		Expenditures
State Appropriation							_		_									
State General Funds	\$	94,102,323.00	\$	91,202,323.00	\$	91,202,323.00	\$	-	\$	91,202,323.00	\$	-	\$	78,452,688.09	\$	12,749,634.91	\$	12,749,634.91
Federal Funds																		
Medical Assistance Program		276,076,410.00		305,256,645.00		275,942,578.40		-		275,942,578.40		(29,314,066.60)		275,942,578.41		29,314,066.59		(0.01)
State Children's Health Insurance Program		8,279,889.00		19,218,086.00		17,801,207.95		-		17,801,207.95		(1,416,878.05)		17,801,207.95		1,416,878.05		-
Other Funds		33,877,465.00		28,212,895.00	_	9,338,579.02	_	27,977,006.60	_	37,315,585.62		9,102,690.62	_	22,739,164.26	_	5,473,730.74	_	14,576,421.36
Total Administration	\$	412,336,087.00	\$	443,889,949.00	\$	394,284,688.37	\$	27,977,006.60	\$	422,261,694.97	\$	(21,628,254.03)	\$	394,935,638.71	\$	48,954,310.29	\$	27,326,056.26
								Funds Available (Comp	pared to Budget				Expenditures Cor	mpare	d to Budget	1	Actual Funds Available
		Original		Final		Current Year		Prior Year		Total		Variance				Variance		Over/(Under)
Health Care Access and Improvement		Appropriation		Budget		Revenues		Carry-Over		Funds Available	P	ositive (Negative)		Actual	Pe	ositive (Negative)		Expenditures
State Appropriation																		
State General Funds	\$	14,449,088.00	\$	14,449,088.00	\$	14,449,088.00	\$	- \$	\$	14,449,088.00	\$	-	\$	13,625,456.02	\$	823,631.98	\$	823,631.98
Tobacco Funds		2,850,000.00		2,850,000.00		2,850,000.00		-		2,850,000.00		-		2,850,000.00		=		=
Federal Funds Medical Assistance Program		549,838.00		5,404,868.00		4,781,589.67		_		4,781,589.67		(623,278.33)		4,781,589.66		623,278.34		0.01
State Children's Health Insurance Program		-		-		-		_		-		-		-		-		-
Other Funds		100,000.00		100,000.00		172,028.12		<u> </u>		172,028.12		72,028.12		99,900.00		100.00		72,128.12
Total Health Care Access and Improvement	\$	17,948,926.00	\$	22,803,956.00	\$	22,252,705.79	\$	<u> </u>	\$	22,252,705.79	\$	(551,250.21)	\$	21,356,945.68	\$	1,447,010.32	\$	895,760.11
																		Actual
								Funds Available	Comp	pared to Budget				Expenditures Cor	mpare	d to Budget]	Funds Available
		Original		Final	_	Current Year		Funds Available (Comp	pared to Budget Total		Variance		Expenditures Con	mpare	d to Budget Variance]	Funds Available Over/(Under)
Indigent Care Trust Fund		Original Appropriation		Final Budget		Current Year Revenues				, ,	P	Variance ositive (Negative)		Expenditures Con]	
State Appropriation		Appropriation		Budget		Revenues		Prior Year	_	Total Funds Available				Actual	Po	Variance ositive (Negative)		Over/(Under) Expenditures
State Appropriation State General Funds	\$	-	\$		\$		\$	Prior Year		Total	P 6		\$	-		Variance	\$	Over/(Under)
State Appropriation State General Funds Federal Funds	\$	Appropriation 500,000.00	\$	Budget 14,213,384.00	\$	Revenues 14,213,384.00	\$	Prior Year	_	Total Funds Available 14,213,384.00		ositive (Negative)	\$	Actual 14,194,019.86	Po	Variance ositive (Negative) 19,364.14		Over/(Under) Expenditures
State Appropriation State General Funds Federal Funds Medical Assistance Program	\$	Appropriation	\$	Budget	\$	Revenues	\$	Prior Year	_	Total Funds Available			\$	Actual	Po	Variance ositive (Negative)		Over/(Under) Expenditures
State Appropriation State General Funds Federal Funds Medical Assistance Program State Children's Health Insurance Program	\$	Appropriation 500,000.00 258,176,730.00	\$	Budget 14,213,384.00 258,361,930.00	\$	Revenues 14,213,384.00 258,361,929.82	\$	Prior Year Carry-Over - - -	_	Total Funds Available 14,213,384.00 258,361,929.82		(0.18)	\$	Actual 14,194,019.86 258,361,929.82	Po	Variance ositive (Negative) 19,364.14 0.18		Over/(Under) Expenditures 19,364.14
State Appropriation State General Funds Federal Funds Medical Assistance Program	\$	Appropriation 500,000.00	\$	Budget 14,213,384.00	\$	Revenues 14,213,384.00	\$	Prior Year	_	Total Funds Available 14,213,384.00		ositive (Negative)	\$	Actual 14,194,019.86	Po	Variance ositive (Negative) 19,364.14		Over/(Under) Expenditures
State Appropriation State General Funds Federal Funds Medical Assistance Program State Children's Health Insurance Program	\$	Appropriation 500,000.00 258,176,730.00	\$	Budget 14,213,384.00 258,361,930.00	\$	Revenues 14,213,384.00 258,361,929.82	\$	Prior Year Carry-Over - - -	_	Total Funds Available 14,213,384.00 258,361,929.82		(0.18)	\$	Actual 14,194,019.86 258,361,929.82	Po	Variance ositive (Negative) 19,364.14 0.18		Over/(Under) Expenditures 19,364.14
State Appropriation State General Funds Federal Funds Medical Assistance Program State Children's Health Insurance Program Other Funds	\$ 	500,000.00 258,176,730.00 160,737,322.00	\$	Budget 14,213,384.00 258,361,930.00 - 149,852,441.00	\$	14,213,384.00 258,361,929.82 - 141,135,548.26	\$	Prior Year Carry-Over	\$	Total Funds Available 14,213,384.00 258,361,929.82 - 150,140,357.54 422,715,671.36		(0.18) - 287,916.54	\$	Actual 14,194,019.86 258,361,929.82 137,640,971.20	\$ \$	Variance ositive (Negative) 19,364.14 0.18 - 12,211,469.80 12,230,834.12	\$	Over/(Under) Expenditures 19,364.14 - - 12,499,386.34
State Appropriation State General Funds Federal Funds Medical Assistance Program State Children's Health Insurance Program Other Funds	\$	500,000.00 258,176,730.00 160,737,322.00	\$	Budget 14,213,384.00 258,361,930.00 - 149,852,441.00	\$	14,213,384.00 258,361,929.82 - 141,135,548.26	\$	Prior Year Carry-Over 9,004,809.28	\$	Total Funds Available 14,213,384.00 258,361,929.82 - 150,140,357.54 422,715,671.36		(0.18) - 287,916.54	\$	Actual 14,194,019.86 258,361,929.82 137,640,971.20 410,196,920.88	\$ \$	Variance ositive (Negative) 19,364.14 0.18 - 12,211,469.80 12,230,834.12	\$	Over/(Under) Expenditures 19,364.14
State Appropriation State General Funds Federal Funds Medical Assistance Program State Children's Health Insurance Program Other Funds	\$	Appropriation 500,000.00 258,176,730.00 160,737,322.00 419,414,052.00	\$	Budget 14,213,384.00 258,361,930.00 - 149,852,441.00 422,427,755.00	\$	14,213,384.00 258,361,929.82 	\$	Prior Year Carry-Over 9,004,809.28 9,004,809.28 Funds Available	\$ <u>\$</u>	Total Funds Available 14,213,384.00 258,361,929.82 150,140,357.54 422,715,671.36 pared to Budget	\$	(0.18) - 287,916.54 287,916.36	\$	Actual 14,194,019.86 258,361,929.82 137,640,971.20 410,196,920.88	\$ smpare	Variance ositive (Negative) 19,364.14 0.18 12,211,469.80 12,230,834.12 d to Budget	\$	Over/(Under) Expenditures 19,364.14 12,499,386.34 12,518,750.48 Actual Funds Available
State Appropriation State General Funds Federal Funds Medical Assistance Program State Children's Health Insurance Program Other Funds Total Indigent Care Trust Fund	\$	Appropriation 500,000.00 258,176,730.00	\$	Budget 14,213,384.00 258,361,930.00 - 149,852,441.00 422,427,755.00 Final	\$	14,213,384.00 258,361,929.82 141,135,548.26 413,710,862.08 Current Year	\$	Prior Year Carry-Over - 9,004,809.28 9,004,809.28 Funds Available of Prior Year	\$ <u>\$</u>	Total Funds Available 14,213,384.00 258,361,929.82 150,140,357.54 422,715,671.36 Dared to Budget Total	\$	(0.18) - 287,916.54 287,916.36	\$	Actual 14,194,019.86 258,361,929.82 137,640,971.20 410,196,920.88 Expenditures Con	\$ smpare	Variance ositive (Negative) 19,364.14 0.18 12,211,469.80 12,230,834.12 d to Budget Variance	\$	Over/(Under) Expenditures 19,364.14 12,499,386.34 12,518,750.48 Actual Funds Available Over/(Under)
State Appropriation State General Funds Federal Funds Medical Assistance Program State Children's Health Insurance Program Other Funds Total Indigent Care Trust Fund Aged, Blind, and Disabled Medicaid State Appropriation State General Funds	\$ <u>\$</u>	Appropriation 500,000.00 258,176,730.00	\$	Budget 14,213,384.00 258,361,930.00 - 149,852,441.00 422,427,755.00 Final	\$	14,213,384.00 258,361,929.82 141,135,548.26 413,710,862.08 Current Year	\$ <u>\$</u>	Prior Year Carry-Over - 9,004,809.28 9,004,809.28 Funds Available of Prior Year	\$ <u>\$</u>	Total Funds Available 14,213,384.00 258,361,929.82 150,140,357.54 422,715,671.36 Dared to Budget Total	\$	(0.18) - 287,916.54 287,916.36	\$ \$	Actual 14,194,019.86 258,361,929.82 137,640,971.20 410,196,920.88 Expenditures Con	\$ smpare	Variance ositive (Negative) 19,364.14 0.18 12,211,469.80 12,230,834.12 d to Budget Variance	\$	Over/(Under) Expenditures 19,364.14 12,499,386.34 12,518,750.48 Actual Funds Available Over/(Under)
State Appropriation State General Funds Federal Funds Medical Assistance Program State Children's Health Insurance Program Other Funds Total Indigent Care Trust Fund Aged, Blind, and Disabled Medicaid State Appropriation State General Funds Tobacco Funds	\$	Appropriation 500,000.00 258,176,730.00 - 160,737,322.00 419,414,052.00 Original Appropriation	\$	Budget 14,213,384.00 258,361,930.00 - 149,852,441.00 422,427,755.00 Final Budget	\$	Revenues 14,213,384.00 258,361,929.82 - 141,135,548.26 413,710,862.08 Current Year Revenues	\$	Prior Year Carry-Over - 9,004,809.28 9,004,809.28 Funds Available of Prior Year	\$ <u>\$</u>	Total Funds Available 14,213,384.00 258,361,929.82 150,140,357.54 422,715,671.36 Dared to Budget Total Funds Available	\$	(0.18) - 287,916.54 287,916.36	\$	Actual 14,194,019.86 258,361,929.82 137,640,971.20 410,196,920.88 Expenditures Con	\$ smpare	Variance ositive (Negative) 19,364.14 0.18 - 12,211,469.80 12,230,834.12 d to Budget Variance ositive (Negative)	\$	Over/(Under) Expenditures 19,364.14 12,499,386.34 12,518,750.48 Actual Funds Available Over/(Under) Expenditures
State Appropriation State General Funds Federal Funds Medical Assistance Program State Children's Health Insurance Program Other Funds Total Indigent Care Trust Fund Aged, Blind, and Disabled Medicaid State Appropriation State General Funds	\$	Appropriation 500,000.00 258,176,730.00	\$	Budget 14,213,384.00 258,361,930.00 - 149,852,441.00 422,427,755.00 Final Budget	\$ \$	Revenues 14,213,384.00 258,361,929.82 141,135,548.26 413,710,862.08 Current Year Revenues 1,058,405,797.00	\$	Prior Year Carry-Over - 9,004,809.28 9,004,809.28 Funds Available of Prior Year	\$ <u>\$</u>	Total Funds Available 14,213,384.00 258,361,929.82 150,140,357.54 422,715,671.36 pared to Budget Total Funds Available 1,058,405,797.00	\$	(0.18) 287,916.54 287,916.36 Variance elositive (Negative)	\$	Actual 14,194,019.86 258,361,929.82 137,640,971.20 410,196,920.88 Expenditures Con Actual 849,363,625.50	\$ smpare	Variance positive (Negative) 19,364.14 0.18 - 12,211,469.80 12,230,834.12 d to Budget Variance positive (Negative) 209,042,171.50	\$	Over/(Under) Expenditures 19,364.14
State Appropriation State General Funds Federal Funds Medical Assistance Program State Children's Health Insurance Program Other Funds Total Indigent Care Trust Fund Aged, Blind, and Disabled Medicaid State Appropriation State General Funds Tobacco Funds Federal Funds Medical Assistance Program	\$	Appropriation 500,000.00 258,176,730.00 - 160,737,322.00 419,414,052.00 Original Appropriation 1,135,312,137.00 - 2,713,302,246.00	\$	Budget 14,213,384.00 258,361,930.00	\$ \$	Revenues 14,213,384.00 258,361,929.82 141,135,548.26 413,710,862.08 Current Year Revenues 1,058,405,797.00 - 2,250,424,302.09	\$	Prior Year Carry-Over - 9,004,809.28 9,004,809.28 Funds Available (Prior Year Carry-Over	\$ <u>\$</u>	Total Funds Available 14,213,384.00 258,361,929.82	\$	(0.18)	\$	Actual 14,194,019.86 258,361,929.82 137,640,971.20 410,196,920.88 Expenditures Con Actual 849,363,625.50 2,250,424,302.09	\$ smpare	Variance ositive (Negative) 19,364.14 0.18 12,211,469.80 12,230,834.12 d to Budget Variance ositive (Negative) 209,042,171.50 - 303,935,367.91	\$	Over/(Under) Expenditures 19,364.14 12,499,386.34 12,518,750.48 Actual Funds Available Over/(Under) Expenditures 209,042,171.50 -
State Appropriation State General Funds Federal Funds Medical Assistance Program State Children's Health Insurance Program Other Funds Total Indigent Care Trust Fund Aged, Blind, and Disabled Medicaid State Appropriation State General Funds Tobacco Funds Federal Funds	\$	Appropriation 500,000.00 258,176,730.00	\$	Budget 14,213,384.00 258,361,930.00	\$ \$	Revenues 14,213,384.00 258,361,929.82 141,135,548.26 413,710,862.08 Current Year Revenues 1,058,405,797.00	\$ \$	Prior Year Carry-Over - 9,004,809.28 9,004,809.28 Funds Available of Prior Year	\$ <u>\$</u>	Total Funds Available 14,213,384.00 258,361,929.82 150,140,357.54 422,715,671.36 pared to Budget Total Funds Available 1,058,405,797.00	\$	(0.18) 287,916.54 287,916.36 Variance elositive (Negative)	\$	Actual 14,194,019.86 258,361,929.82 137,640,971.20 410,196,920.88 Expenditures Con Actual 849,363,625.50	\$ smpare	Variance positive (Negative) 19,364.14 0.18 - 12,211,469.80 12,230,834.12 d to Budget Variance positive (Negative) 209,042,171.50	\$	Over/(Under) Expenditures 19,364.14
State Appropriation State General Funds Federal Funds Medical Assistance Program State Children's Health Insurance Program Other Funds Total Indigent Care Trust Fund Aged, Blind, and Disabled Medicaid State Appropriation State General Funds Tobacco Funds Federal Funds Medical Assistance Program	\$	Appropriation 500,000.00 258,176,730.00 - 160,737,322.00 419,414,052.00 Original Appropriation 1,135,312,137.00 - 2,713,302,246.00	\$ \$ \$	Budget 14,213,384.00 258,361,930.00	\$ \$ \$	Revenues 14,213,384.00 258,361,929.82 141,135,548.26 413,710,862.08 Current Year Revenues 1,058,405,797.00 - 2,250,424,302.09	\$ \$	Prior Year Carry-Over - 9,004,809.28 9,004,809.28 Funds Available (Prior Year Carry-Over	\$ <u>\$</u>	Total Funds Available 14,213,384.00 258,361,929.82	\$	(0.18)	\$	Actual 14,194,019.86 258,361,929.82 137,640,971.20 410,196,920.88 Expenditures Con Actual 849,363,625.50 2,250,424,302.09	\$ smpare	Variance ositive (Negative) 19,364.14 0.18 12,211,469.80 12,230,834.12 d to Budget Variance ositive (Negative) 209,042,171.50 - 303,935,367.91	\$	Over/(Under) Expenditures 19,364.14 12,499,386.34 12,518,750.48 Actual Funds Available Over/(Under) Expenditures 209,042,171.50 -

REQUIRED SUPPLEMENTARY INFORMATION
BUDGET COMPARISON SCHEDULE – BUDGET FUND
REVENUES AND EXPENDITURES COMPARED TO
BUDGET

Low-Income Medicaid		Original Appropriation		Final Budget		Current Year Revenues		Funds Available Co Prior Year Carry-Over	_	ared to Budget Total Funds Available	P	Variance ositive (Negative)		Expenditures Co		ed to Budget Variance ositive (Negative)]	Actual Funds Available Over/(Under) Expenditures
State Appropriation State General Funds Tobacco Funds Federal Funds	\$	930,821,499.00 50,973,656.00	\$	892,856,584.00 50,973,656.00	\$	860,667,429.00 50,973,656.00	\$	- -	\$	860,667,429.00 50,973,656.00	\$	(32,189,155.00)	\$	784,967,865.13 50,973,656.00	\$	107,888,718.87	\$	75,699,563.87
Medical Assistance Program Other Funds	_	1,824,826,644.00 105,571,441.00		1,923,152,607.00 194,941,327.00	_	1,764,179,150.93 44,180,037.58	_	150,579,818.00		1,764,179,150.93 194,759,855.58		(158,973,456.07) (181,471.42)	_	1,764,179,150.93 194,757,581.24		158,973,456.07 183,745.76		2,274.34
Total Low-Income Medicaid	\$	2,912,193,240.00	\$	3,061,924,174.00	\$	2,720,000,273.51	\$	150,579,818.00	\$	2,870,580,091.51	\$	(191,344,082.49)	\$	2,794,878,253.30	\$	267,045,920.70	\$	75,701,838.21
								Funds Available Co	omp	ared to Budget				Expenditures Co	mpare	ed to Budget]	Actual Funds Available
		Original Appropriation		Final Budget		Current Year Revenues		Prior Year Carry-Over		Total Funds Available	P	Variance ositive (Negative)		Actual	P	Variance ositive (Negative)		Over/(Under) Expenditures
Nursing Home Provider Fees State Appropriation																		
State General Funds Federal Funds	\$	120,805,958.00	\$	133,973,809.00	\$	133,973,809.00	\$	-	\$	133,973,809.00	\$	-	\$	133,973,809.00	\$	-	\$	-
Medical Assistance Program	_	204,115,930.00		226,519,432.00		226,519,431.60				226,519,431.60	_	(0.40)	_	226,519,431.60	_	0.40		-
Total Nursing Home Provider Fees	\$	324,921,888.00	\$	360,493,241.00	\$	360,493,240.60	\$	-	\$	360,493,240.60	\$	(0.40)	\$	360,493,240.60	\$	0.40	\$	-
					Funds Available Compared to Budget								Expenditures Compared to Budget					Actual Funds Available
		Original Appropriation		Final Budget		Current Year Revenues		Prior Year Carry-Over		Total Funds Available	P	Variance ositive (Negative)		Actual	P	Variance ositive (Negative)		Over/(Under) Expenditures
PeachCare State Appropriation State General Funds Tobacco Funds	\$	81,348,701.00	\$	94,391,659.00	\$	93,377,844.00	\$	- -	\$	93,377,844.00	\$	(1,013,815.00)	\$	81,634,073.16	\$	12,757,585.84	\$	11,743,770.84
Federal Funds State Children's Health Insurance Program Other Funds		233,160,805.00 151,783.00		270,173,120.00 513,403.00		234,743,857.15 195,779.62		- 361,620.00	_	234,743,857.15 557,399.62		(35,429,262.85) 43,996.62		234,743,857.15 472,658.88		35,429,262.85 40,744.12		- 84,740.74
Total PeachCare	\$	314,661,289.00	\$	365,078,182.00	\$	328,317,480.77	\$	361,620.00	\$	328,679,100.77	\$	(36,399,081.23)	\$	316,850,589.19	\$	48,227,592.81	\$	11,828,511.58
								Funds Available Co	omp:	ared to Budget				Expenditures Co	mpare	ed to Budget]	Actual Funds Available
		Original Appropriation		Final Budget		Current Year Revenues		Prior Year Carry-Over		Total Funds Available	Р	Variance ositive (Negative)		Actual	P	Variance ositive (Negative)		Over/(Under) Expenditures
State Health Benefit Plan Other Funds	\$	2,687,375,431.00	\$	2,717,720,901.00	\$	2,536,492,350.21	\$		\$	2,536,492,350.21	\$	(181,228,550.79)	\$	2,536,492,350.21	\$	181,228,550.79	\$	-
								Funds Available Co	omp	ared to Budget				Expenditures Co	mpare	ed to Budget]	Actual Funds Available
Composite Board of Medical Examiners	_	Original Appropriation		Final Budget		Current Year Revenues		Prior Year Carry-Over		Total Funds Available	P	Variance ositive (Negative)		Actual	P	Variance ositive (Negative)		Over/(Under) Expenditures
State Appropriation State General Funds Other Funds	\$	2,366,731.00	\$	2,366,731.00 212,340.00	\$	2,366,731.00 192,627.96	\$	- -	\$	2,366,731.00 192,627.96	\$	- (19,712.04)	\$	2,296,557.60 193,271.51	\$	70,173.40 19,068.49	\$	70,173.40 (643.55
Total Program Expenditures	\$	2,366,731.00	s	2,579,071.00	•	2,559,358.96	•			2,559,358.96		(19,712.04)		2,489,829.11	¢.	89,241.89	¢	69,529.85

REQUIRED SUPPLEMENTARY INFORMATION BUDGET COMPARISON SCHEDULE – BUDGET FUND REVENUES AND EXPENDITURES COMPARED TO BUDGET

				Funds Available	Expenditures C	Actual Funds Available			
Georgia Board for Physician Workforce: Administration	Original Appropriation	Final Budget	Current Year Revenues	Prior Year Carry-Over	Total Funds Available	Variance Positive (Negative)	Actual	Variance Positive (Negative)	Over/(Under) Expenditures
State Appropriation State General Funds	\$ 591,850.00	\$ 591,850.00	\$ 591,850.00	<u>s - </u>	\$ 591,850.00	<u>\$</u>	<u>\$ 571,531.28</u>	\$ 20,318.72	\$ 20,318.7
				Funds Available	Compared to Budget		Expenditures C	ompared to Budget	Actual Funds Available
Georgia Board for Physician Workforce:	Original Appropriation	Final Budget	Current Year Revenues	Prior Year Carry-Over	Total Funds Available	Variance Positive (Negative)	Actual	Variance Positive (Negative)	Over/(Under) Expenditures
Graduate Medical Education State Appropriation State General Funds	\$ 7,212,223.00	\$ 7,212,223.00	\$ 7,212,223.00	<u>\$</u>	\$ 7,212,223.00	<u>\$</u>	\$ 7,123,385.06	\$ 88,837.94	<u>\$</u> 88,837.9
				Funds Available	Compared to Budget		Expenditures C	ompared to Budget	Actual Funds Available
Georgia Board for Physician Workforce: Mercer School of Medicine	Original Appropriation	Final Budget	Current Year Revenues	Prior Year Carry-Over	Total Funds Available	Variance Positive (Negative)	Actual	Variance Positive (Negative)	Over/(Under) Expenditures
State Appropriation State General Funds	\$ 24,560,862.00	\$ 24,560,862.00	\$ 24,560,862.00	\$ -	\$ 24,560,862.00	\$	\$ 24,560,862.00	\$ -	\$ -
				Funds Available	Compared to Budget		Expenditures C	Actual Funds Available	
Georgia Board for Physician Workforce: Morehouse School of Medicine	Original Appropriation	Final Budget	Current Year Revenues	Prior Year Carry-Over	Total Funds Available	Variance Positive (Negative)	Actual	Variance Positive (Negative)	Over/(Under) Expenditures
State Appropriation State General Funds	\$ 11,247,293.00	\$ 11,247,293.00	\$ 11,247,293.00	<u>\$</u>	\$ 11,247,293.00	<u>\$</u>	\$ 11,247,293.00	\$ -	\$ -
				Funds Available	Compared to Budget		Expenditures C	ompared to Budget	Actual Funds Available
Georgia Board for Physician Workforce: Undergraduate Medical Education	Original Appropriation	Final Budget	Current Year Revenues	Prior Year Carry-Over	Total Funds Available	Variance Positive (Negative)	Actual	Variance Positive (Negative)	Over/(Under) Expenditures
State Appropriation State General Funds	\$ 3,538,484.00	\$ 3,538,484.00	\$ 3,538,484.00	<u>\$</u>	\$ 3,538,484.00	<u> - </u>	\$ 3,538,483.70	\$ 0.30	\$ 0.30
				Funds Available	Compared to Budget		Expenditures C	ompared to Budget	Actual Funds Available
	Original Appropriation	Final Budget	Current Year Revenues	Prior Year Carry-Over	Total Funds Available	Variance Positive (Negative)	Actual	Variance Positive (Negative)	Over/(Under) Expenditures
State Medical Education Board State Appropriation State General Funds	\$ 1,427,409.00	\$ 1,427,409.00	\$ 1,427,409.00	<u>s</u> -	\$ 1,427,409.00	<u> - </u>	\$ 1,367,308.82	\$ 60,100.18	\$ 60,100.18
	Original Appropriation	Final Budget	Current Year Revenues	Funds Available Prior Year Carry-Over	Total Funds Available		Total Expenditures		Funds Available Over/(Under) Expenditures
Departmental Totals	\$ 11,463,940,687.00	\$ 11,665,550,123.00	\$ 10,431,560,124.85	\$ 498,421,177.88	\$ 10,929,981,302.73		\$ 10,592,462,862.20	1	\$ 337,518,440.53

REQUIRED SUPPLEMENTARY INFORMATION BUDGET COMPARISON SCHEDULE – BUDGET FUND BUDGET-To-GAAP RECONCILIATION – SOURCES/INFLOWS OF RESOURCES

	_	Governmental Fund - General Fund
Sources/Inflows of Resources		
Actual amounts (budgetary basis) "Total Funds Available" from the budgetary comparison schedule.	\$	10,929,981,302.73
Differences - budget to GAAP:		
Revenues of budgeted funds included in the budget fund, but removed from the general fund for financial reporting purposes.		(2,543,773,024.68)
Revenue collections not included in the budget fund, but included in the general fund for financial reporting purposes.		278,707,867.87
Budgeted carry-over funds from prior year fund balances shown as funds available in budget fund, but removed for financial reporting purposes.		(498,421,177.88)
Receivables and revenues accrued based on encumbrances reported for goods and services ordered but not received are reported in the year the order is placed for budgetary purposes, but in the year they are received for GAAP reporting.		(34,240,650.37)
Fund balance adjustments for prior year revenue are not a budgetary resource, but do affect current year revenues for GAAP reporting purposes.		6,877,733.78
Net revenue accrual for nonbudgetary Medicaid claims incurred but not reported	_	(2,680,444.30)
Total revenues as reported on the Statement of Revenues, Expenditures and Changes in Fund Balances - Governmental Funds	<u>\$</u>	8,136,451,607.15

REQUIRED SUPPLEMENTARY INFORMATION BUDGET COMPARISON SCHEDULE – BUDGET FUND REVENUES – To – GAAP RECONCILIATION - USES/OUTFLOWS OF RESOURCES

	G	Governmental Fund - General Fund
Uses/Outflows of Resources		
Actual amounts (budgetary basis) "Total Expenditures"		
from the budgetary comparison schedule	\$	10,592,462,862.20
Differences - budget to GAAP:		
Expenses of budgeted funds included in the budget fund, but removed from the		
general fund for financial reporting purposes.		(2,543,773,024.68)
Encumbrances for goods and services ordered but not received are reported in		
the year the order is placed for budgetary purposes, but in the year they are		
received for GAAP reporting.		(53,201,097.04)
Fund balance adjustments for prior year expenditures are not a budgetary resource,		
but do affect current year expenses for GAAP reporting purposes.		(7,444,406.78)
Net expenditure accrual for nonbudgetary Medicaid claims incurred but not reported		(51,908,669.00)
Other net accrued liabilities and expenditures		6,870,712.63
Total expenses as reported on the Statement of Revenues,		
Expenditures and Changes in Fund Balances - Governmental Funds	\$	7,943,006,377.33

NOTES TO THE REQUIRED SUPPLEMENTARY INFORMATION

JUNE 30, 2008

Budgetary Reporting

A. General Fund Budgetary Process

The annual budget of the Department of Community Health is prepared primarily on the modified accrual basis utilizing encumbrance accounting. The legal level of budgetary control is the departmental program expenditure level. Fiscal year 2008 expenditures are controlled per House Bill 989, section 16. The budget is submitted by the Department of Community Health and approved by the Legislature and the Governor. All un-encumbered annual appropriations lapse at fiscal year end unless otherwise specified by constitutional or statutory provisions. Supplementary and amended appropriations may be enacted during the next legislative session by the same process used for original appropriations. Encumbrances are used to indicate the intent to purchase goods or services. The basis of budget method is modified accrual plus encumbrances. Liabilities and expenditures are recorded upon issuance of completed purchase orders. Goods or services need not have been received for liabilities and expenditures to be recorded.

B. Budgetary Presentation

The accompanying budgetary comparison schedule for the budget fund presents comparisons of the legally adopted budget with actual data prepared on the budgetary basis of accounting utilized by the Department of Community Health. Because the basis of budget differs from GAAP, budget and actual amounts in the accompanying Budgetary Comparison Schedules - Budget Fund are presented on the basis of budget and are included as required supplementary information. The Budget-to-GAAP reconciliation following the budgetary comparison schedules identifies the necessary adjustments to convert the budget fund to the governmental fund as required by generally accepted accounting principles.